

Strategic Vision

Ignacio S. Galán Chairman & CEO

Legal Notice



DISCLAIMER

This document has been prepared by Iberdrola, S.A. exclusively for use during the presentation "Capital Markets Day 2020". As a consequence thereof, this document may not be disclosed or published, nor used by any other person or entity, for any other reason without the express and prior written consent of Iberdrola, S.A.

Iberdrola, S.A. does not assume liability for this document if it is used with a purpose other than the above.

The information and any opinions or statements made in this document have not been verified by independent third parties; therefore, no express or implied warranty is made as to the impartiality, accuracy, completeness or correctness of the information or the opinions or statements expressed herein.

Neither Iberdrola, S.A. nor its subsidiaries or other companies of the Iberdrola Group or its affiliates assume liability of any kind, whether for negligence or any other reason, for any damage or loss arising from any use of this document or its contents.

Neither this document nor any part of it constitutes a contract, nor may it be used for incorporation into or construction of any contract or agreement.

Information in this document about the price at which securities issued by Iberdrola, S.A. have been bought or sold in the past or about the yield on securities issued by Iberdrola, S.A. cannot be relied upon as a guide to future performance.

IMPORTANT INFORMATION

This document does not constitute an offer or invitation to purchase or subscribe shares, in accordance with the provisions of (i) the restated text of the Securities Market Law approved by Royal Legislative Decree 4/2015, of 23 October; (ii) Regulation (EU) 2017/1129 of the European Parliament and of the Council, of 14 June 2017, on the prospectus to be published when securities are offered to the public or admitted to trading on a regulated market, and repealing Directive 2003/71/EC; (iii) Royal Decree-Law 5/2005, of 11 March; (iv) Royal Decree 1310/2005, of 4 November; and (v) their implementing regulations.

In addition, this document does not constitute an offer of purchase, sale or exchange, nor a request for an offer of purchase, sale or exchange of securities, nor a request for any vote or approval in any other jurisdiction. The shares of Iberdrola, S.A. may not be offered or sold in the United States of America except pursuant to an effective registration statement under the Securities Act of 1933 or pursuant to a valid exemption from registration. The shares of Iberdrola, S.A. may not be offered or sold in Brazil except under the registration of Iberdrola, S.A. as a foreign issuer of listed securities, and a registration of a public offering of depositary receipts of its shares, pursuant to the Capital Markets Act of 1976 (Federal Law No. 6,385 of December 7, 1976, as further amended), or pursuant to a valid exemption from registration of the offering.

This document and the information presented herein was prepared by lberdrola, S.A. solely with respect to the presentation "Capital Markets Day 2020". The financial information contained in this document has been prepared and is presented in accordance with the International Financial Reporting Standards ("IFRS"). This document does not contain, and the information presented herein does not constitute, an earnings release or statement of earnings of Avangrid, Inc. ("Avangrid") or Avangrid's financial results. Neither Avangrid nor its subsidiaries assume responsibility for the information presented herein, which was not prepared and is not presented in accordance with United States Generally Accepted Accounting Principles ("U.S. GAAP"), which differs from IFRS in a number of significant respects. IFRS financial results are not indicative of U.S. GAAP financial results and should not be used as an alternative to, or a basis for anticipating or estimating, Avangrid's financial results. For financial information regarding Avangrid, please visit its investor relations website at www.avangrid.com and the Securities and Exchange Commission ("SEC") website at www.sec.gov.

In addition to the financial information prepared under IFRS, this presentation includes certain alternative performance measures ("APMs"), for the purposes of Commission Delegated Regulation (EU) 2019/979, of March 14, 2019 and as defined in the Guidelines on Alternative Performance Measures issued by the European Securities and Markets Authority on 5 October 2015 (ESMA/2015/1415es). The APMs are performance measures that have been calculated using the financial information from Iberdrola, S.A. and the companies within its group, but that are not defined or detailed in the applicable financial information framework. These APMs are being used to allow for a better understanding of the financial performance of Iberdrola, S.A. but should be considered only as additional information and in no case as a substitute of the financial information prepared under IFRS. Moreover, the way Iberdrola, S.A. defines and calculates these APMs may differ from the way these are calculated by other companies that use similar measures, and therefore they may not be comparable. Finally, please consider that certain of the APMs used in this presentation have not been audited. Please refer to this presentation and to the corporate website (www.iberdrola.com) for further details of these matters, including their definition or a reconciliation between any applicable management indicators and the financial data presented in the consolidated financial statements prepared under IFRS.

This document does not contain, and the information presented herein does not constitute, an earnings release or statement of earnings of Neoenergia's financial results. Neither Neoenergia nor its subsidiaries assume responsibility for the information presented herein. For financial information regarding Neoenergia, please see the Neoenergia's investor relations website at <u>www.ri.neoenergia.com</u> and the Brazilian Comissão de Valores Mobiliários ("CVM") website at <u>www.cvm.gov.br</u>.



FORWARD LOOKING STATEMENTS

This communication contains forward-looking information and statements about Iberdrola, S.A., including financial projections and estimates and their underlying assumptions, statements regarding plans, objectives and expectations with respect to future operations, capital expenditures, synergies, products and services, and statements regarding future performance. Forward-looking statements are statements that are not historical facts and are generally identified by the words "expects," "anticipates," "believes," "intends," "estimates" and similar expressions.

Although Iberdrola, S.A. believes that the expectations reflected in such forward-looking statements are reasonable, investors and holders of Iberdrola, S.A. shares are cautioned that forward-looking information and statements are subject to various risks and uncertainties, many of which are difficult to predict and generally beyond the control of Iberdrola, S.A., that could cause actual results and developments to differ materially from those expressed in, or implied or projected by, the forward-looking information and statements. These risks and uncertainties include those discussed or identified in the documents sent by Iberdrola, S.A. to the Spanish Comisión Nacional del Mercado de Valores, which are accessible to the public.

Forward-looking statements are not guarantees of future performance. They have not been reviewed by the auditors of Iberdrola, S.A. You are cautioned not to place undue reliance on the forward-looking statements, which speak only as of the date they were made. All subsequent oral or written forward-looking statements attributable to Iberdrola, S.A. or any of its members, directors, officers, employees or any persons acting on its behalf are expressly qualified in their entirety by the cautionary statement above. All forward-looking statements included herein are based on information available to Iberdrola, S.A. on the date hereof. Except as required by applicable law, Iberdrola, S.A. does not undertake any obligation to publicly update or revise any forward-looking statements, whether as a result of new information, future events or otherwise.

This document also contains pro forma statements, estimates, projections and other forward looking statements as to the financial and operational data of the Iberdrola group on a combined bases, including the impact of anticipated investments and capital expenditures, Avangrid's pending acquisition of PNM Resources, as well as other potential unidentified acquisitions and transactions. In addition to the other statements made herein by way of disclaimer as to any estimates, projections and forward-looking statements, including as to the sources and exercises whereupon they are based, the reader is informed that Iberdrola has not used or relied on any non-publicly disclosed information received by Iberdrola or Avangrid from PNM Resources and the reader is further reminded that the merger and acquisition of PNM Resources by Avangrid is subject to PNM Resources shareholder approval, regulatory approvals from the New Mexico Public Regulation Commission, the Public Utility Commission of Texas, the Federal Energy Regulatory Commission, the Department of Justice (Hart Scott-Rodino Clearance), the Nuclear Regulatory Commission, the Federal Communications Commission and the Committee on Foreign Investment in the United States, and other customary conditions and there is no certainty that the merger will be consummated in its established terms and foreseen timetable or that it will be consummated at all.



🚧 IBERDROLA

Iberdrola: Track record and positioning



Iberdrola's building blocks: **social market economy** and a proactive contribution to **UN Sustainable Development Agenda**...



...fully integrated in the **company's strategy** and **corporate governance system**

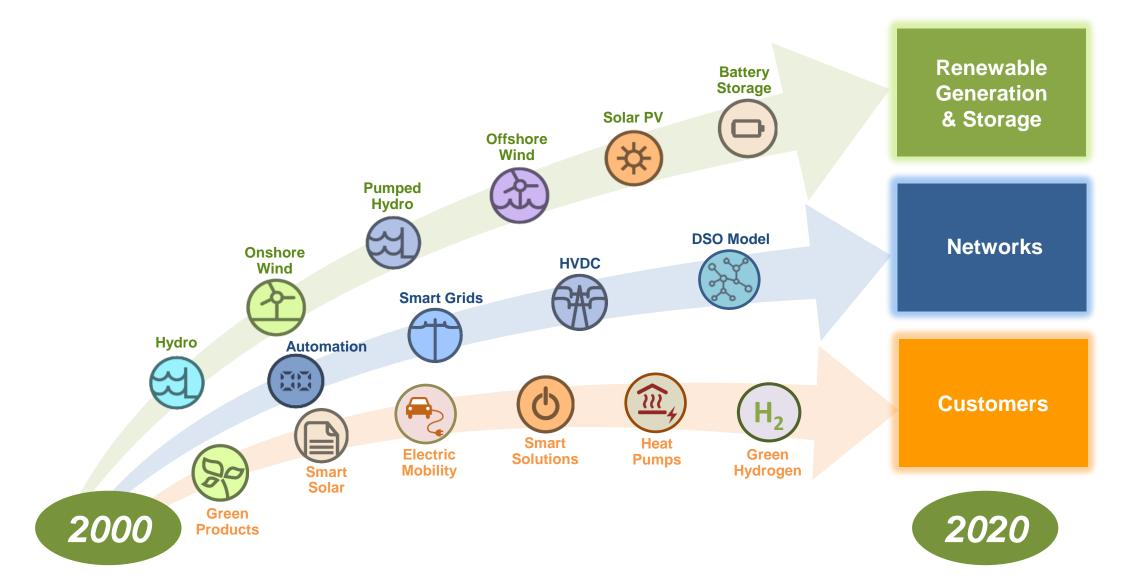


20 years anticipating the energy transition





One sustainable business model with innovative, flexible and efficiency-driven execution





Increasing geographical diversification and maintaining financial strength

Geographical diversification

Financial strength

Core geographies

Growth, attractive ratings and ambitious climate policies

Expanding to new areas

Organic growth + "greenfield M&A"

Track record of successful integration processes Sustained cash flow generation

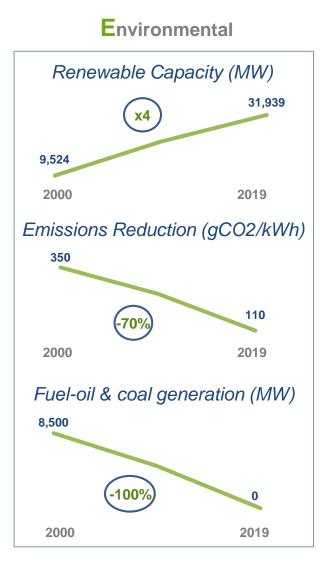
Green bonds issuing leader

Efficient liability management

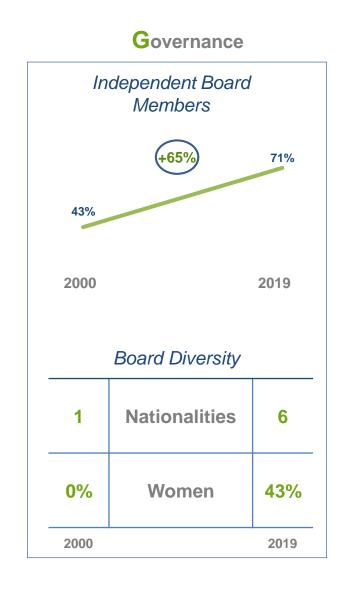
Open access to financial markets and structures



2000-2020: Constant improvement on ESG metrics...

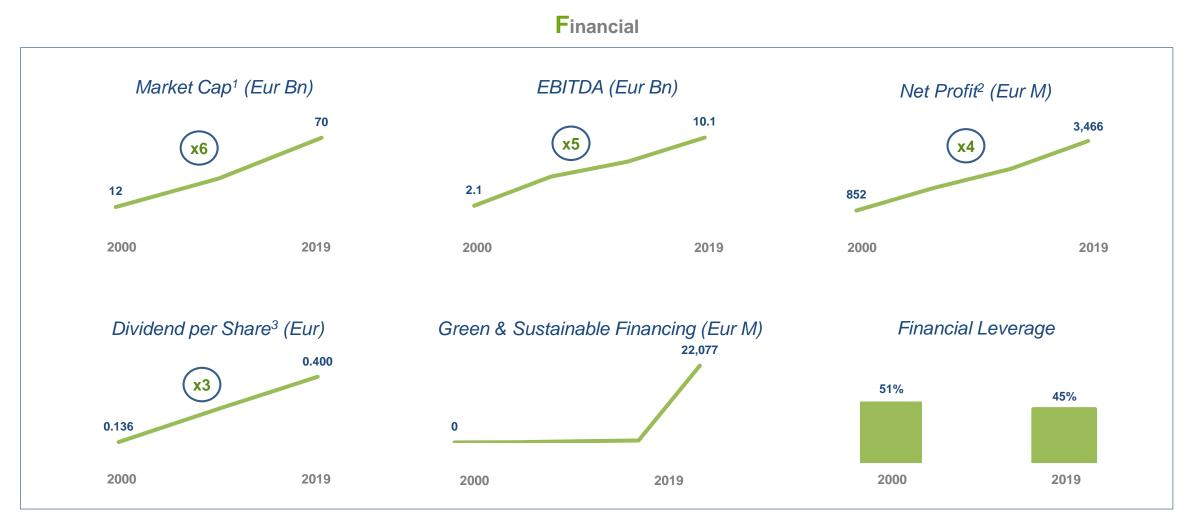








...combined with an outstanding **20-year financial performance** (**ESG+F**)



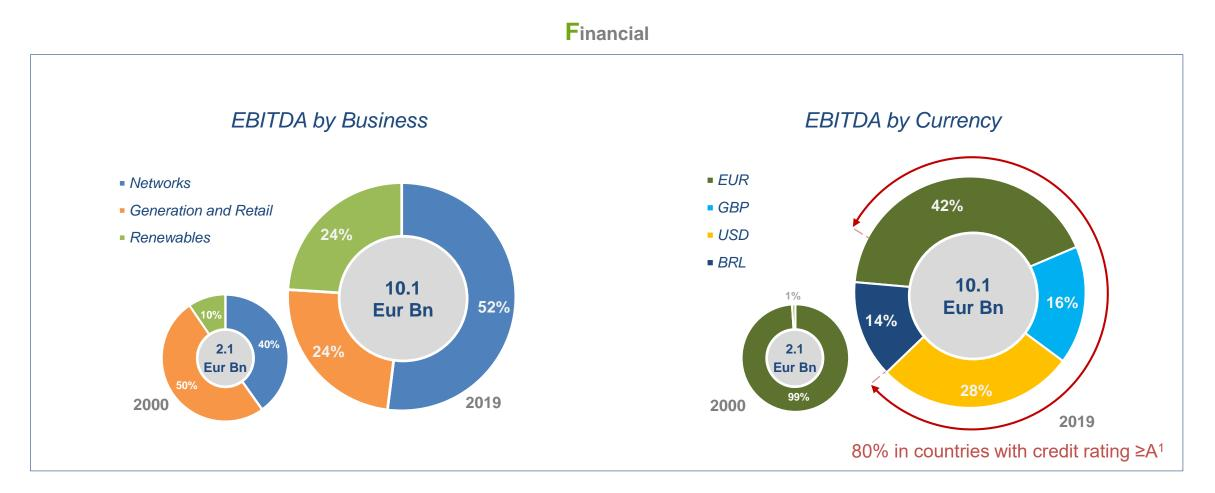
1/ Market Cap as of October 2020

2/ Net Profit 2019 restated for the recognition of the financial cost of the hybrid bond

3/ DPS price announced to be paid on the following year



From a traditional local utility to a global diversified Group...



...based on regulated business and renewables

1/ Under Standard & Poor's categorization




🚧 IBERDROLA

A new energy context



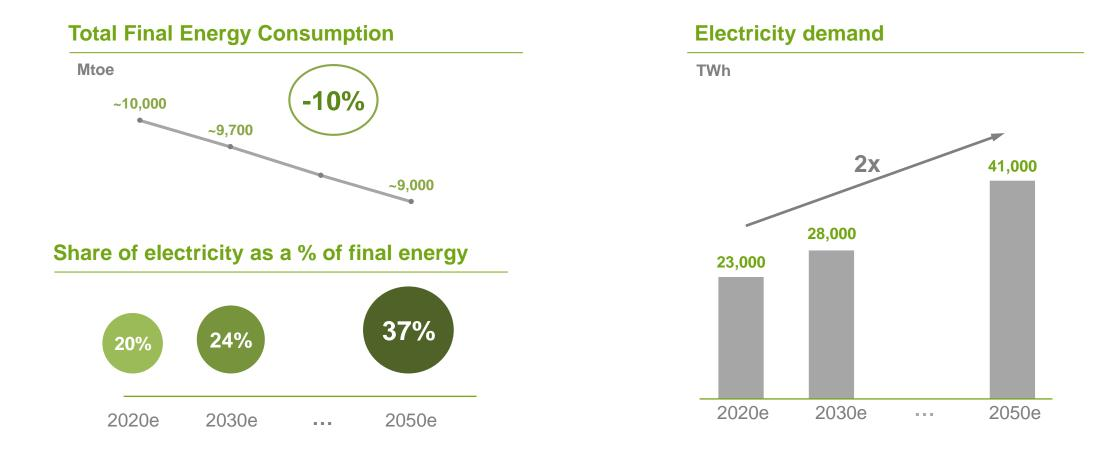
The **driving forces** transforming the energy sector are **strengthening**...



...while climate action momentum is growing all around the world



The share of electricity will double by 2050 increasing overall energy efficiency

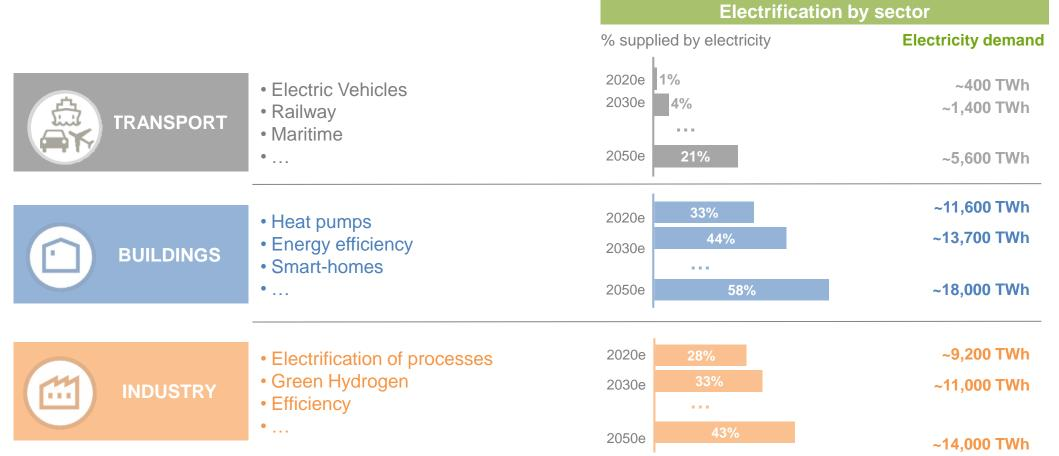


Green electrification, key to accelerate the new energy model

Source: Company data and elaborated from Sustainable Development Scenario. World Energy Outlook 2020, International Energy Agency (IEA)



Multiplying annual investment by 3x to USD ~2.7 trillion in 2030 (vs USD ~900 Bn in 2020) along all the electricity value chain

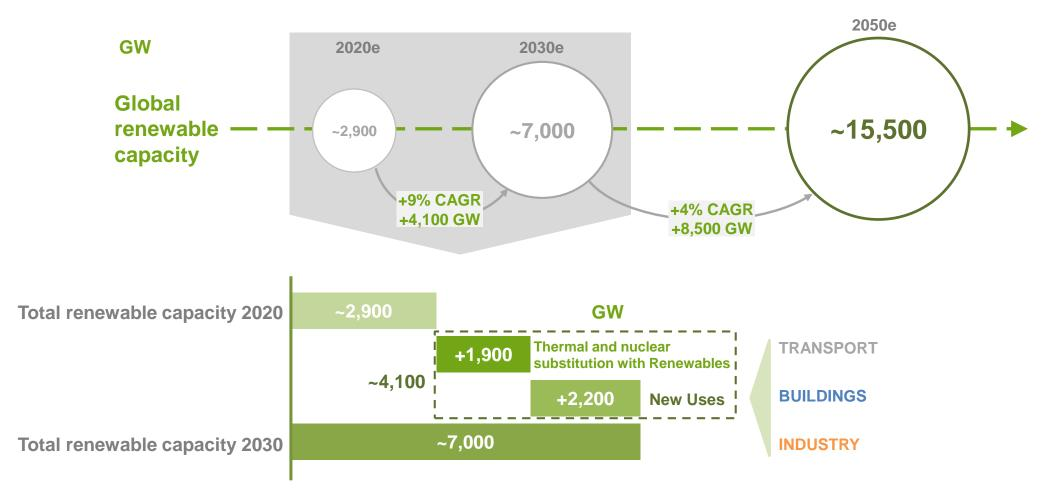


Need of more power generation and transmission & distribution and storage infrastructures

Source: Company data and elaborated from Sustainable Development Scenario. World Energy Outlook 2020, International Energy Agency (IEA)



Extensive use of **renewable energy**, at the core of the transition to a **sustainable energy system**...




...driven by lower costs and energy policy targets

Source: Company data and elaborated from Sustainable Development Scenario. World Energy Outlook 2020, International Energy Agency (IEA)

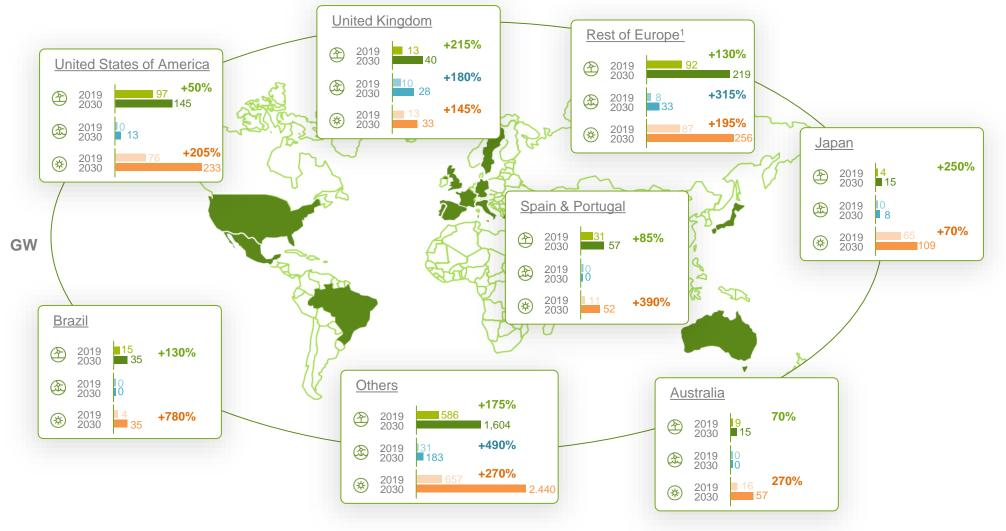


Renewable capacity to increase by ~4,100 GW (2.4x) up to 2030, mostly solar PV and wind





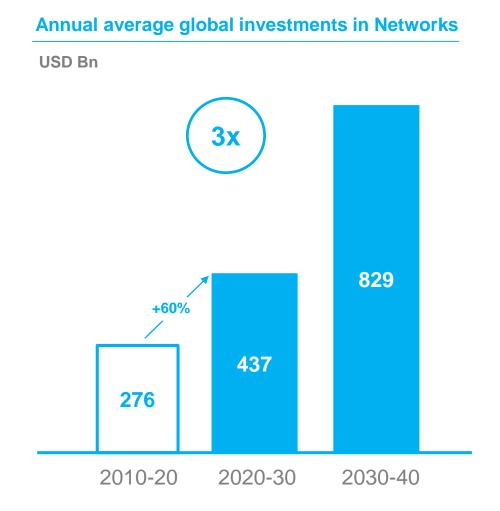
Global **renewable** growth, a common trend in **all geographies**



1/ Rest of Europe includes France, Germany, Italy, Sweden, Hungary, Romania, Cyprus and Greece Source: Company data elaborated from Bloomberg NEF "New Energy Outlook 2019"



Unprecedented level of investment in **Transmission & Distribution Networks**...



...driven by:

- New interconnections
- Increasing need of renewables integration
- Smart grids
- Maintenance and reinforcement
 requirements
- Measures to increase efficiency and to minimise the environmental impact



Customers, at the core of the transition: electrification of energy demand and new services...

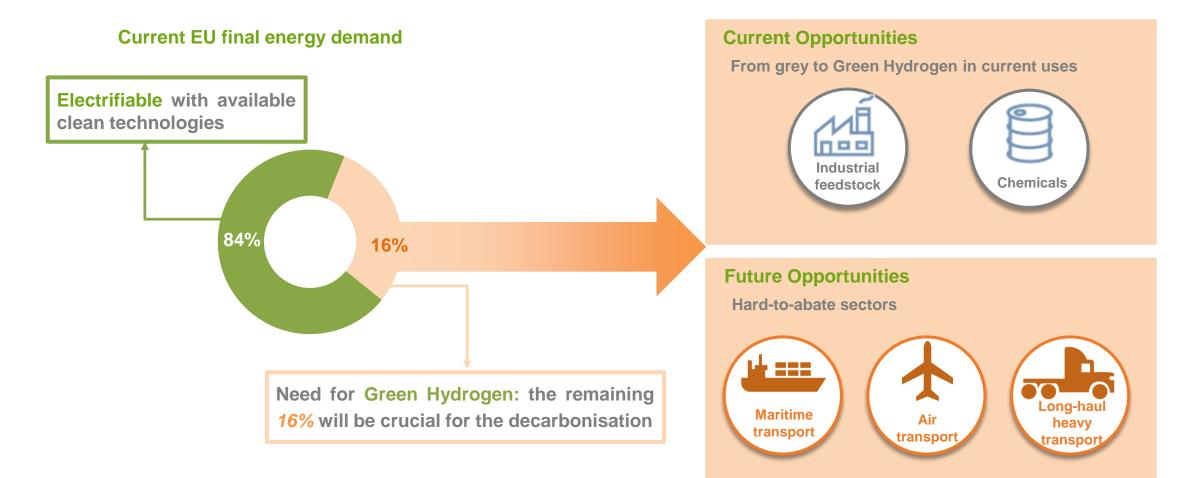


Access to customers as an opportunity to offer additional services

...accelerated by technology, digitalisation and efficiency



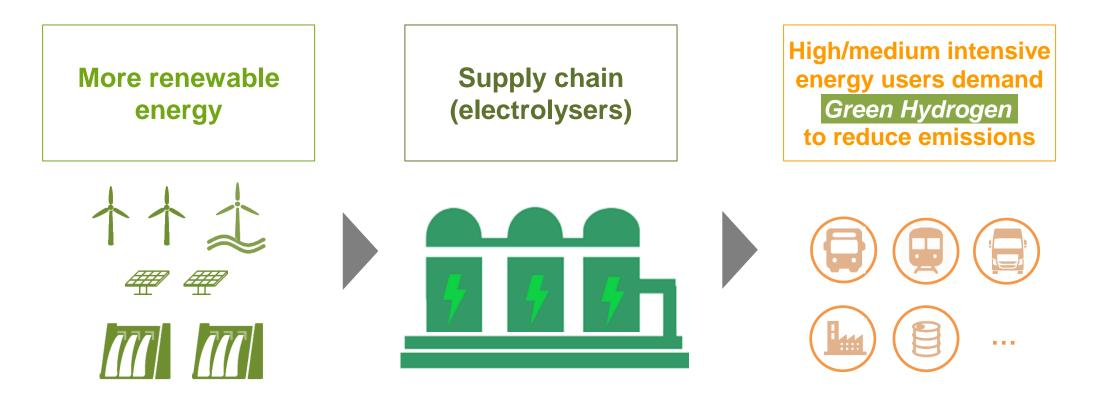
Green Hydrogen, key to decarbonize industrial uses and hard-to-abate sectors



Source: Elaborated from data corresponding to Europe energy demand (EUROSTAT)



Production of Green Hydrogen will boost renewable energy:



Replacing all grey hydrogen in the world would require 3,000 TWh/year¹ from new renewables



Increasing need for Storage...

UK	~7 GW batteries (<2h) by 2030				
Germany	18 GW batteries by 2035, mostly linked to distributed PV				
France	1.5 GW pumped-hydro by 2030-35				
Portugal	0.5 GW by 2030				
Spain	6 GW by 2030 (NECP ¹)				
Italy	+6 GW pumped-hydro/batteries by 2030 +3 GW of distributed batteries				
Greece	+0.8 GW pumped-hydro +1.2 GW batteries				



...with several targets being implemented across Europe

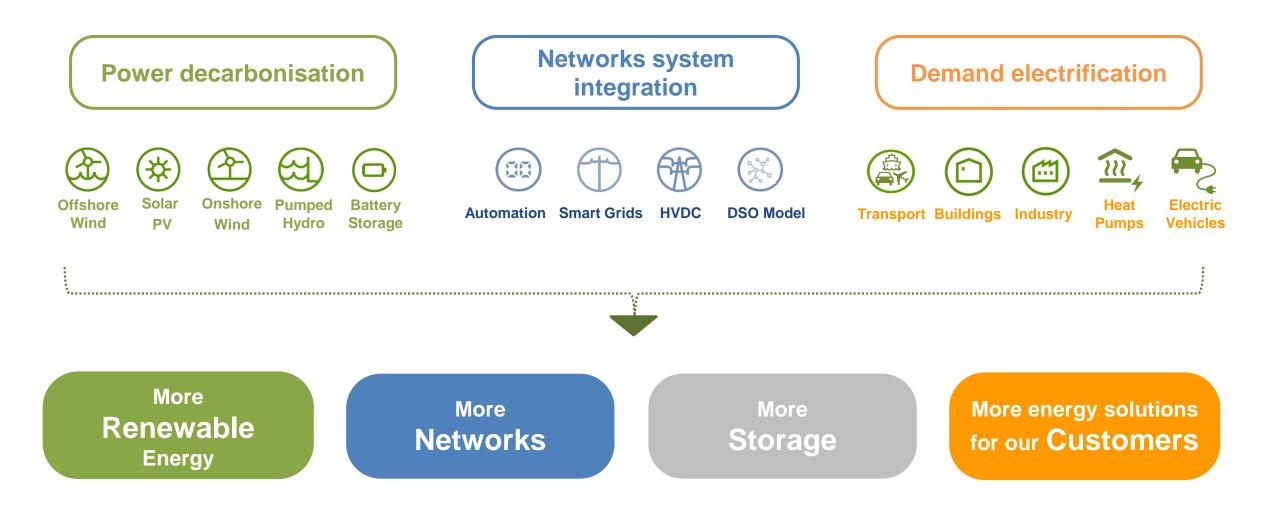


🚧 IBERDROLA

Iberdrola Strategic Outlook



Consolidating our successful business model



Iberdrola Strategic Outlook



Building on the strategic pillars that have triggered 2 decades of sustained growth...

Geographical diversification: countries with high rating and ambitious climate policies

Energy transition: enabling decarbonisation and electrification

Efficiency: continuous drive for excellence

Portfolio optimization: contributing to the environmental and financial sustainability of our business model

Innovation: laying the foundations for the future



...to accelerate value creation for all stakeholders in the new scenario



Focused on countries with aggressive climate and energy targets

Carbon neutrality by 2050

- EU Green Deal (goals by 2030):
- Emissions: -55% (vs 1990)
- Renewable generation: 65%
- Green Hydrogen: 40 GW

Eur 750 Bn Next Generation EU funds:

 90% (Eur 670 Bn) focused on green and digital transitions and the resilience of national economies

-

- Emissions: -26% to -28% by 2025 (vs 2005)
- State Carbon Neutrality targets
- State Offshore targets in CT, MA, ME, NY, NJ, MD, VA to meet ~28GW by 2035
- Renewable Portfolio Standards

- Emission: Net-Zero by 2050 (vs 1990)
- Renewable gen.: 50% by 2030
- Offshore: 40 GW by 2030

Energy & Climate Integrated plan (2030):

- Renewable generation: 74% by 2030 (+22 GW wind; +30 GW solar; +6 GW storage)
- Electric Vehicles: 5 million
- Green Hydrogen: 4 GW of electrolysers
- Green investments: Eur 241 Bn

Eur 140 Bn Next Generation EU funds:

- 37% focused on the green transition
- Renewable gen.: 65% by 2030
- Offshore: 20GW by 2030; 40GW by 2040
- Green Hydrogen: 5 GW by 2030

• Renewable gen.: 32% by 2030

- Offshore: 5.2 GW by 2028
- Green Hydrogen: 6.5 GW by 2030

• Emission: Net-zero economy by 2050

• Offshore: 10GW by 2030; 37GW by 2050

Targets:

- Emission: -37% to -43% by 2025 (vs 2005)
- Renewable gen.: 23% by 2030 (exc. hydro)
- Energy Expansion Plan (goals by 2029):
- +24.5 GW wind
- +8.4 GW large scale solar
- +9.8 GW distributed solar

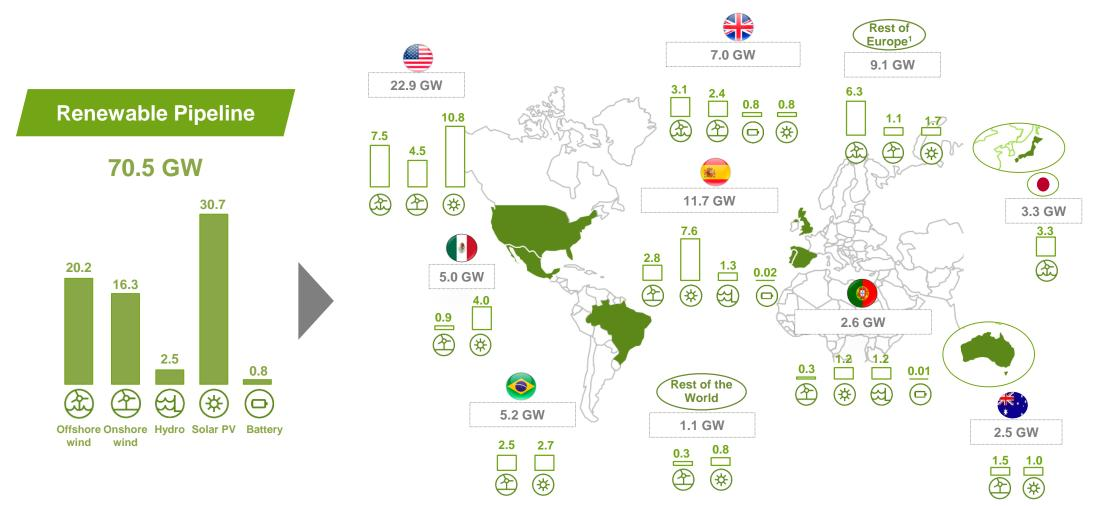
Targets:

- Emissions: -28% by 2030 (vs 2005)
- Emissions: Net-Zero by 2050 at state level
- Renewables: State targets

Other Offshore targets by 2030:						
• Ireland: 5 GW	• Poland: 10 GW					
• Belgium: 4 GW	• Denmark: 5 GW					
The Netherlands: 11	GW					



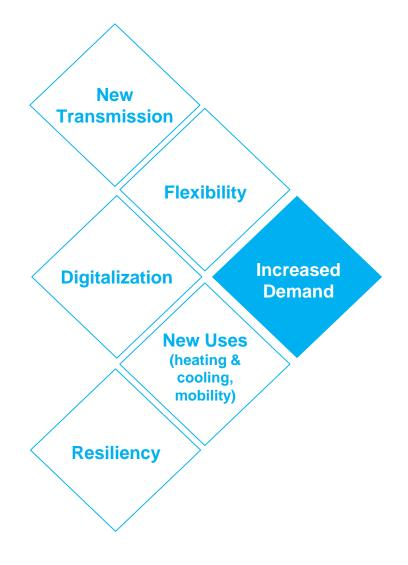
One of the largest RENEWABLE pipelines in the industry: >70 GW (~7 GW under construction)...



...equivalent to >150 GW of solar PV pipeline in terms of investment



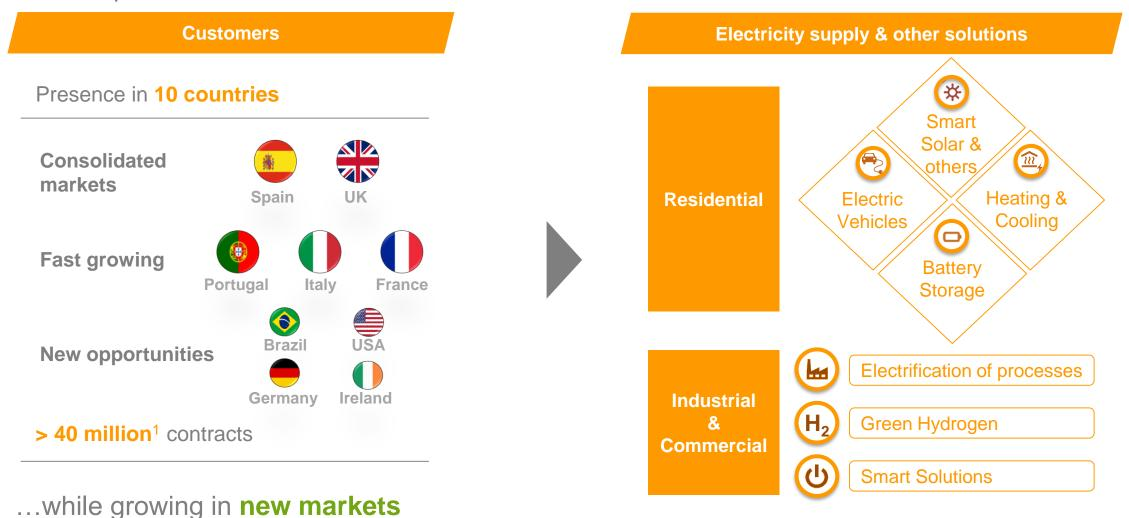
Excellent position in **NETWORKS**: investment opportunities & stable frameworks



	Networks
۲	 Grid modernization Smart Grids and Meters New interconnections New transmission assets to support state renewable goals Improved resiliency vs extreme events
۲	 Demand growth Improvement in losses and quality Smart Grids and Meters Integration of renewables New transmission assets
	Smart Grids and MetersIntegration of renewablesNew transmission assets
æ	 Integration of renewables Smart Grids Grid reinforcement Environmental mitigation

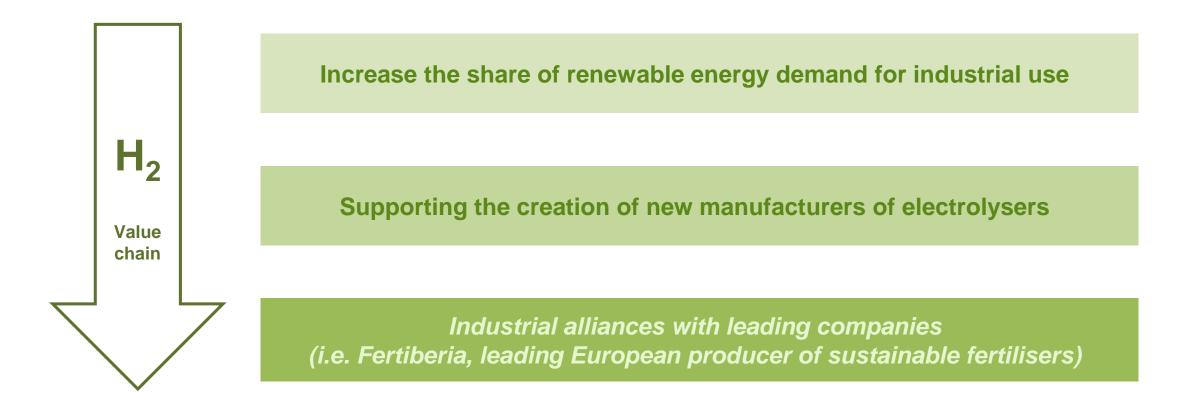


Leveraging on our **CUSTOMER** base to serve **increasing electricity consumption** and develop **new solutions**...





GREEN HYDROGEN, a new growth opportunity for Iberdrola



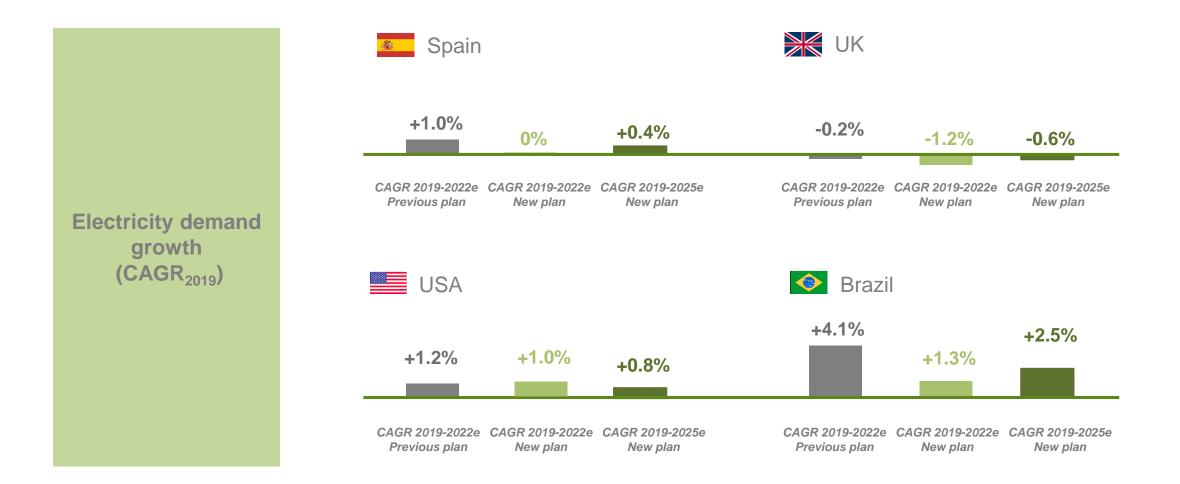


iberdrola

Scenario 2020-2025

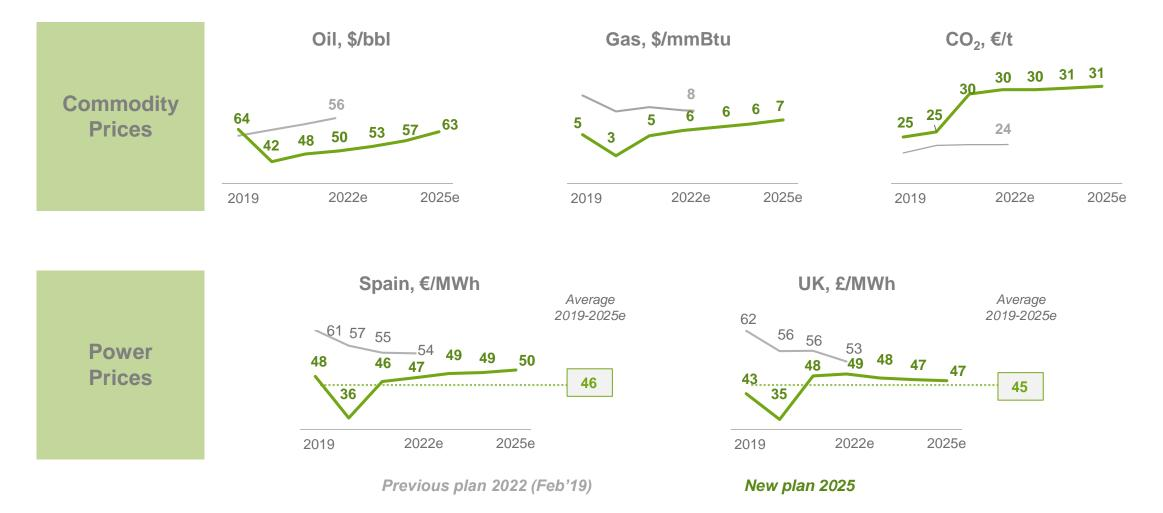


Electricity demand impacted by the current health and economic crisis



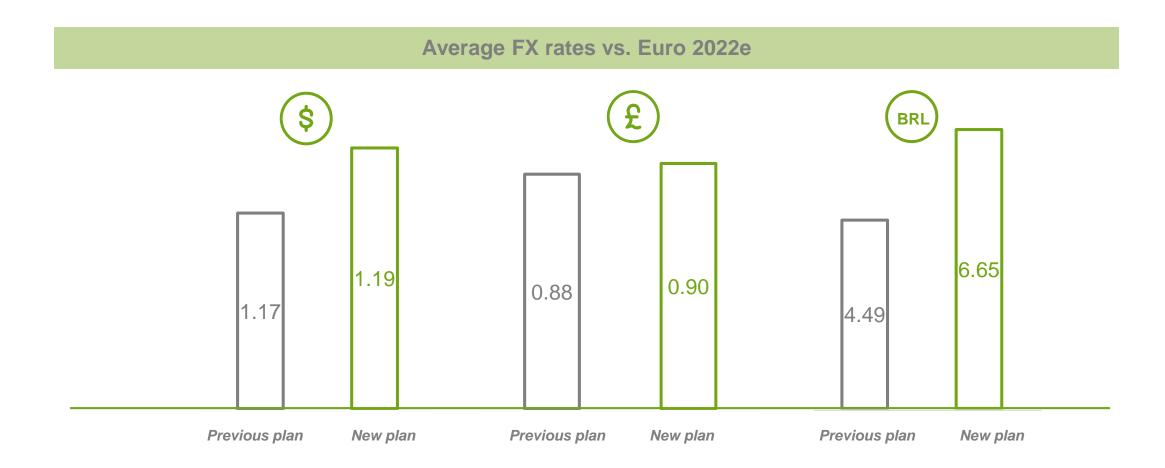


Lower commodity prices result in lower electricity prices





Depreciation of average FX rates





Decrease of interest rates

			Interest rates		
	2022e		2022e		2025e
	Previous plan 3M	New plan 3M	Previous plan 10Y	New plan 10Y	New plan 10Y
ŧ	1.25% -170 bj	os -0.48%	1.73% -1	60 bps 0.15%	0.7%
\$	2.85% -255 bj	os 0.30%	3.00% -18	85 bps 1.15%	1.6%
£	2.30% -220 bj	os 0.08%	2.30% -1	70 bps 0.6%	1.2%
R	7.50% -380 bj	os 3.73%			



🚧 IBERDROLA

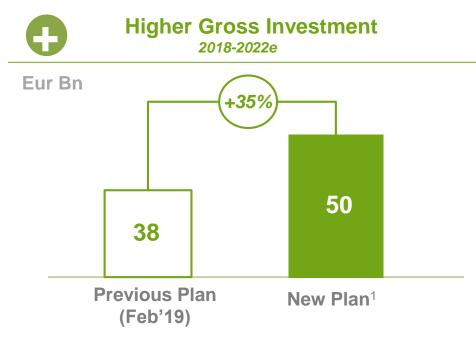
Outlook 2020-2022¹

¹ Includes Iberdrola estimates of PNM Resources

Outlook 2022



Increasing investments and efficiency measures...

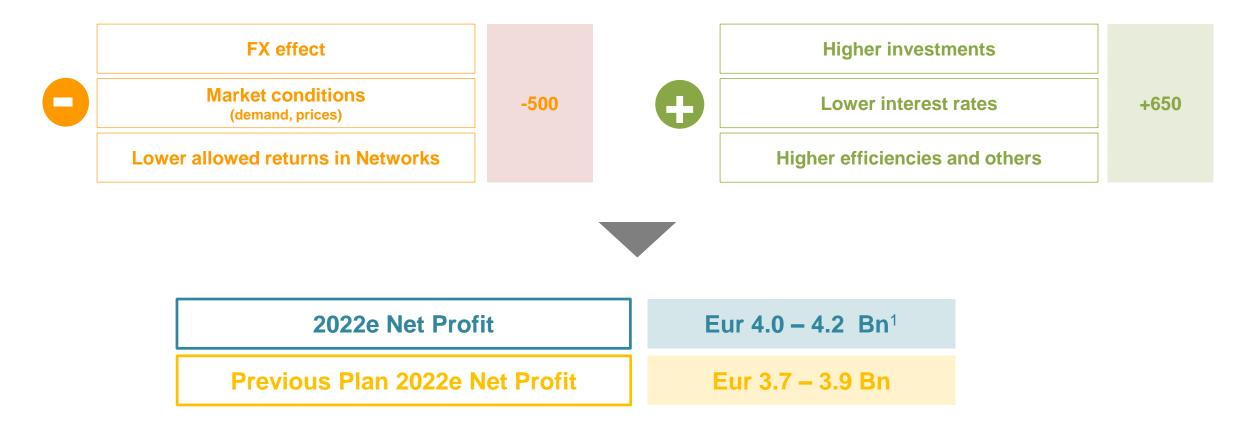


- •Higher <u>RENEWABLE</u> investments in all geographies, particularly in Spain, IEI and the US
- •Corporate transactions already announced: PNM Resources, Infigen and others in France, Japan and Sweden





...offsetting the impact of external factors: increasing 2022 Net Profit Outlook



Shareholder remuneration growing in line with results, with a floor of 0.40 Eur/share



🚧 IBERDROLA

Outlook 2020-2025¹

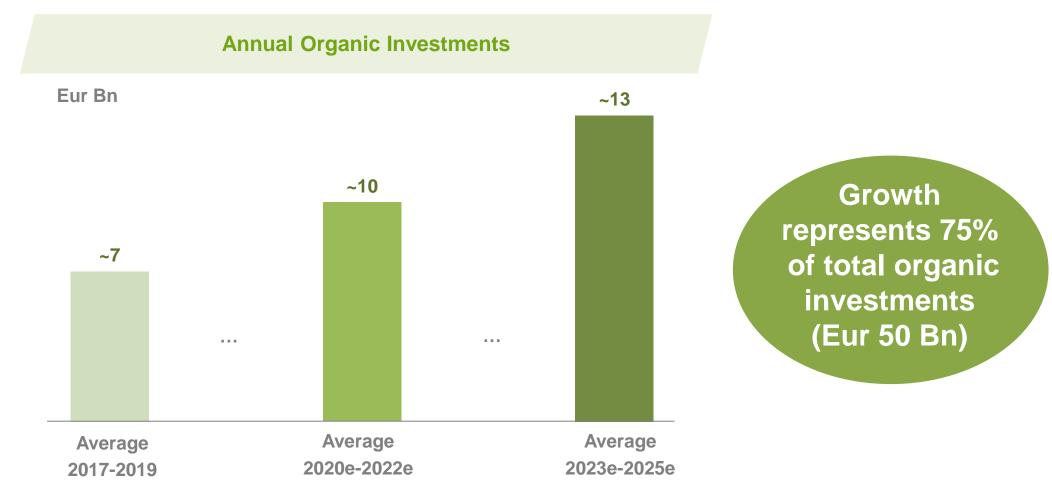
¹ Includes Iberdrola estimates of PNM Resources

Outlook 2020-2025: Investments



Gross investments of Eur 75 Bn in 2020-2025 (6 years):

Eur 68 Bn of organic investments and Eur 7 Bn¹ of PNM Resources transaction



Outlook 2020-2025: Organic Investments



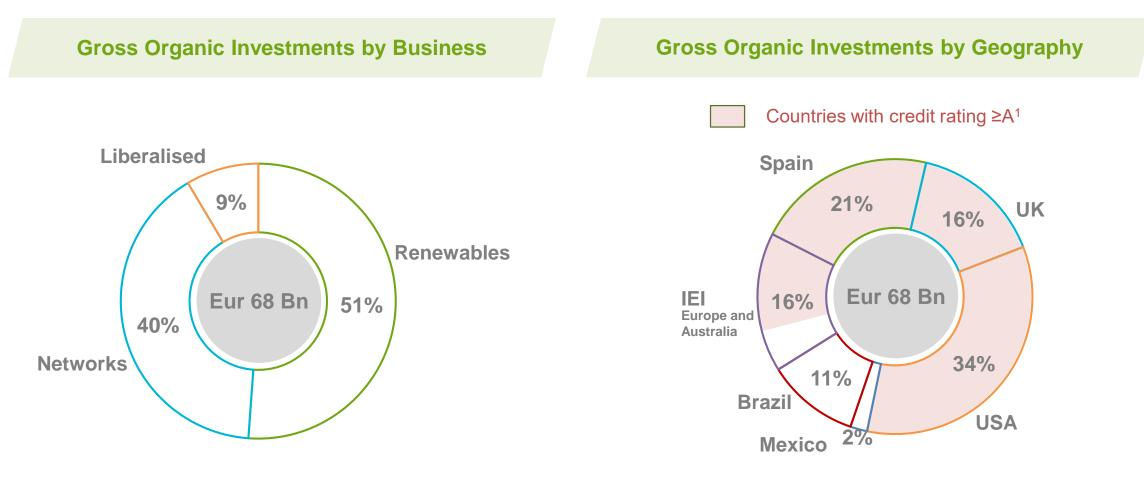




Outlook 2020-2025: Organic Investments

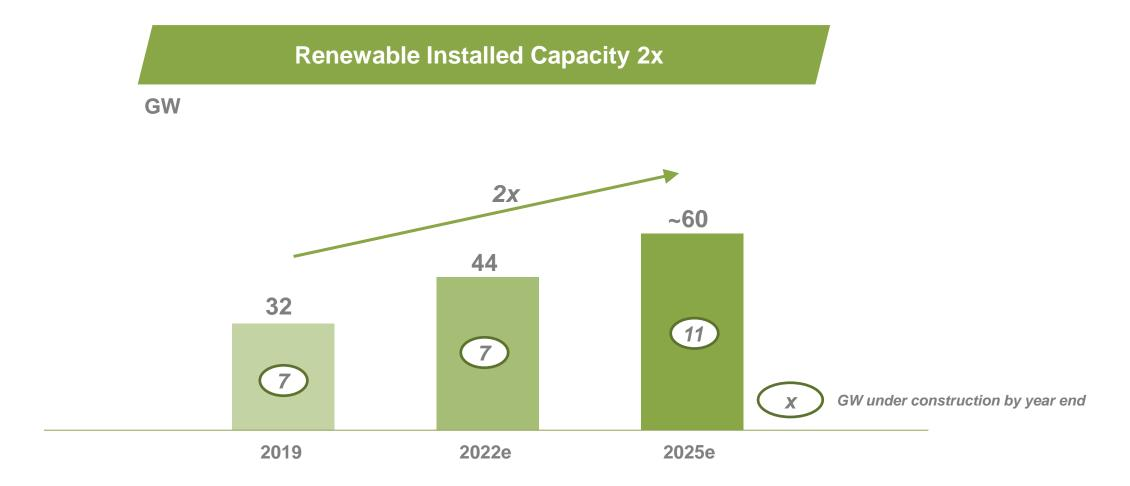
CAPITAL MARKETS DAY - 2020

51% of investment in renewables and ~85% in Europe and the USA...



...more than **83%** allocated to **A-rated** countries





With more than **20 GW** of capacity in **other generation technologies**



Renewable Capacity by Technology



Offshore wind contributes 5x EBITDA/MW vs solar PV and 3x vs onshore wind



Iberdrola Energía Internacional (IEI) reaches 8 GW of capacity by 2025, 25% over total additions...

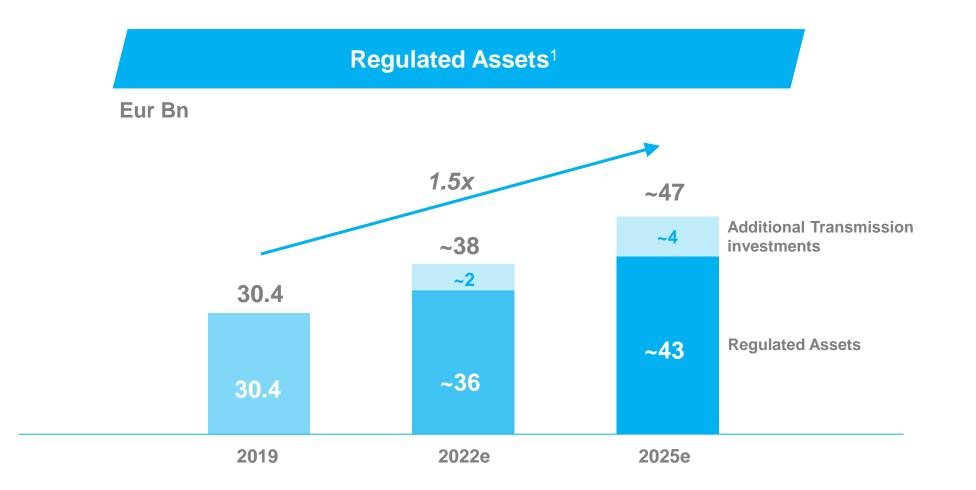
Renewable Capacity by Geography



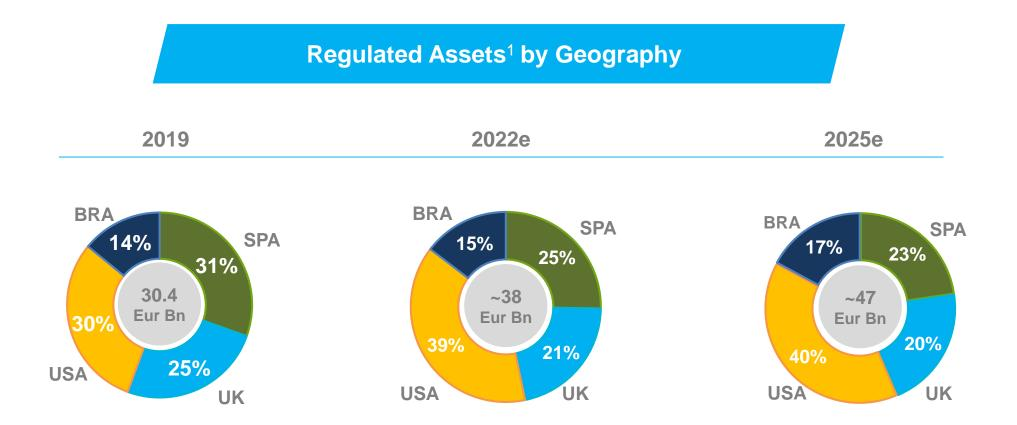
...and contributing **1 GW** to new **offshore wind**

Outlook 2020-2025: Operating Figures



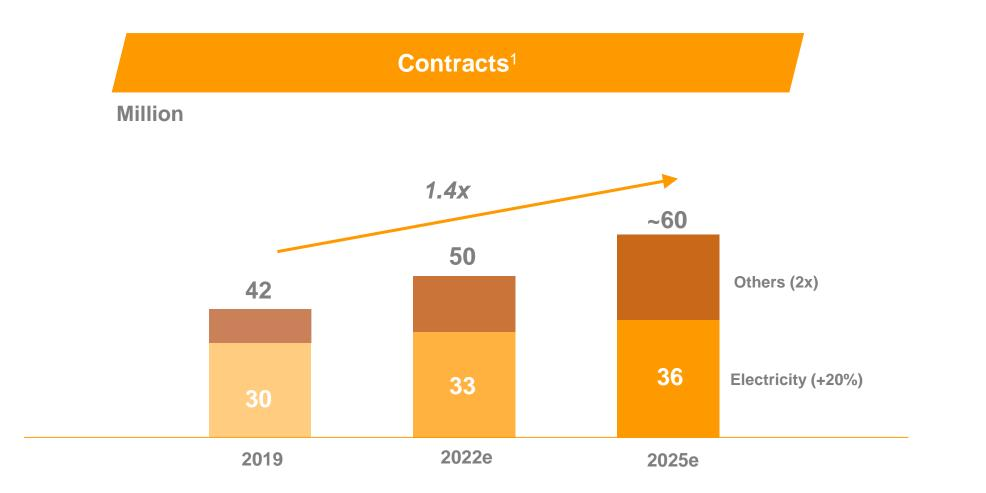




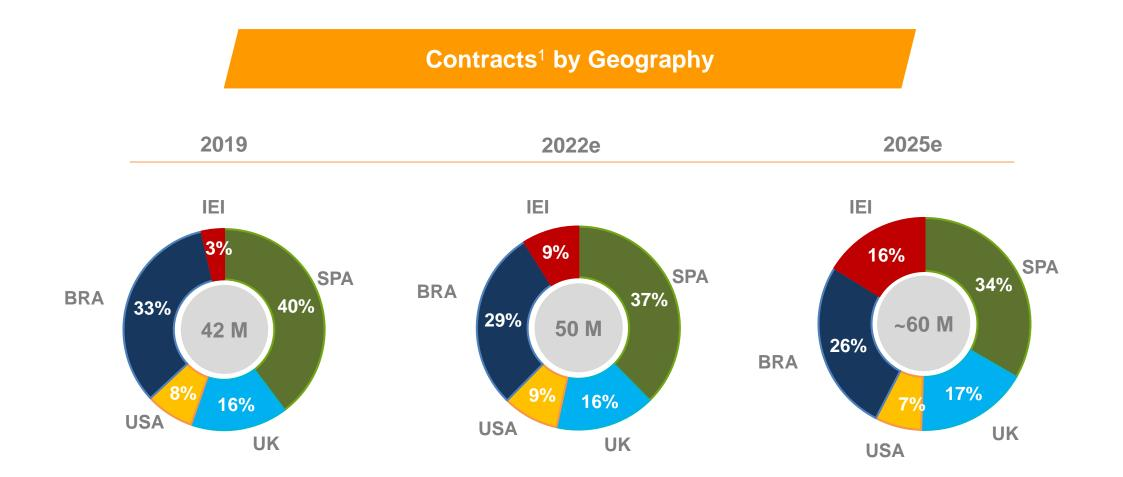


83% of assets in A-rated countries



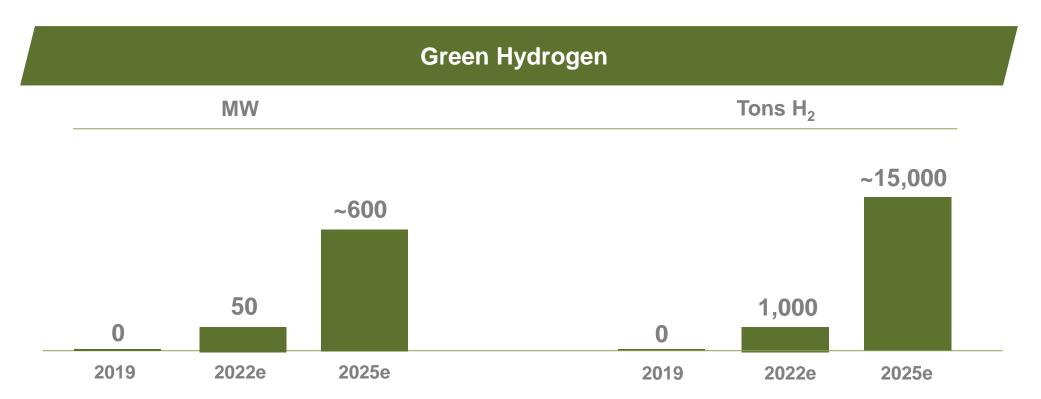








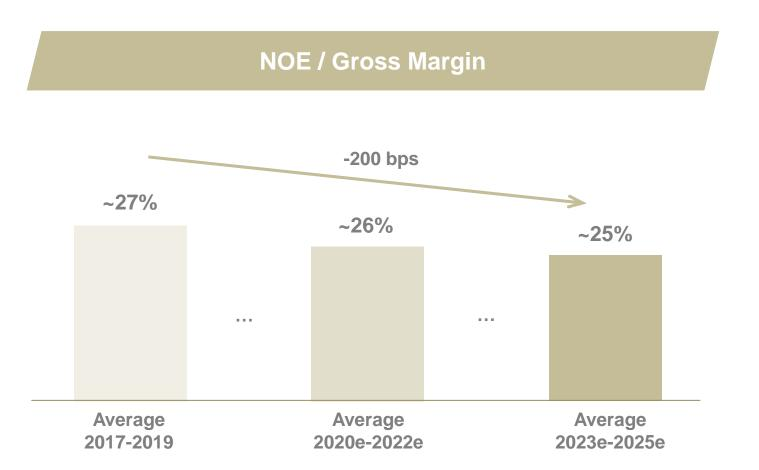
Investing in Green Hydrogen, in line with EU recovery plans



- First projects in **Spain**: Puertollano and Palos, aligned with the 2030 strategy by the Government (4 GW)
- Starting to develop projects in other countries
- Benefiting from the European Green Deal support scheme



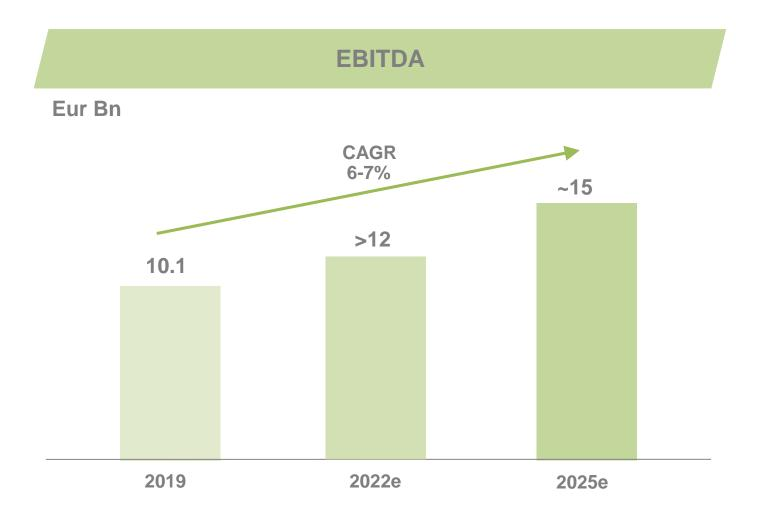
Achieving efficiencies of close to ~Eur 1.5 Bn in 2020-2025, of which Eur 1 Bn in 2023-2025...



...NOE / Gross Margin ratio constantly improving, to reach below 25% by 2025



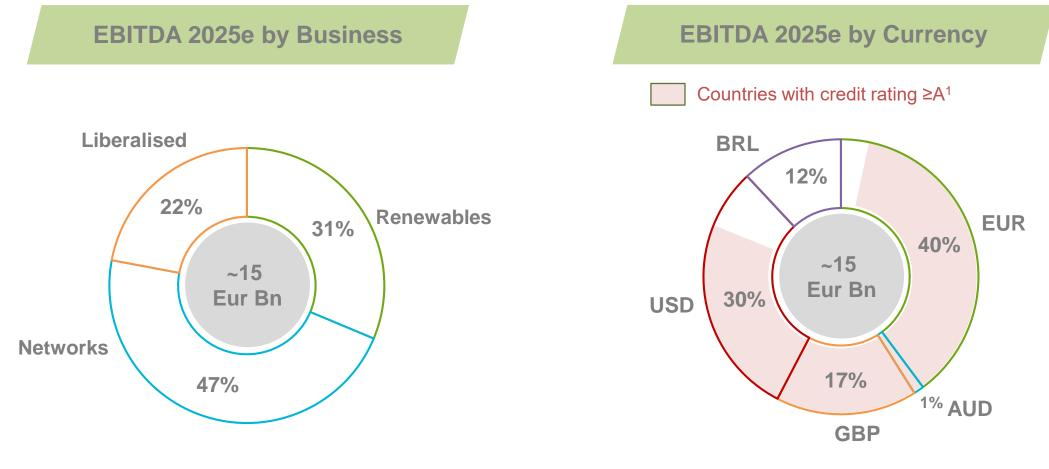
EBITDA grows ~**Eur 5 Bn** from 2019 (CAGR 6-7%)...



Outlook 2020-2025: EBITDA



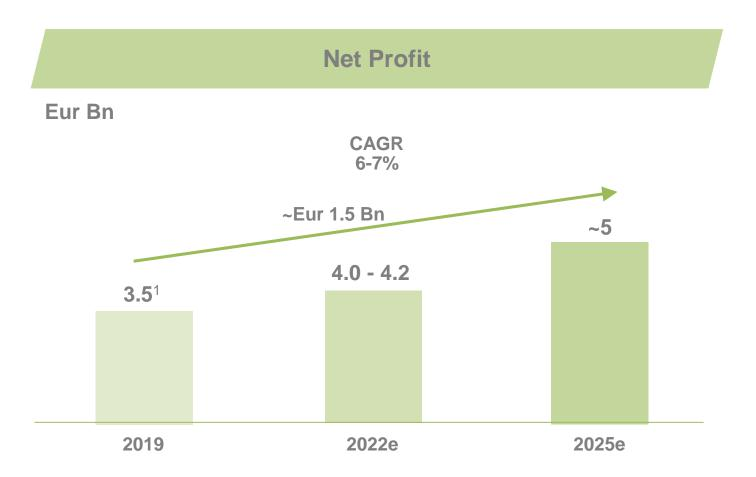
...increasing the share of **renewables** and **geographic diversification**...



...with more than 80% of EBITDA in A-rated countries



Net Profit increase of ~Eur 1.5 Bn to reach Eur ~5 Bn in 2025 (6-7% CAGR)...



...maintaining financial strength and solid rating



In a strong growth scenario, shareholder remuneration will grow in line with results

Pay-out between 65% and 75% of EPS (our earnings estimates would lead to a DPS in the range of approx. 0.53-0.56 in 2025)

Increasing DPS floor: 2020-2022: 0.40 Eur/share 2023-2025: 0.44 Eur/share (+10%)

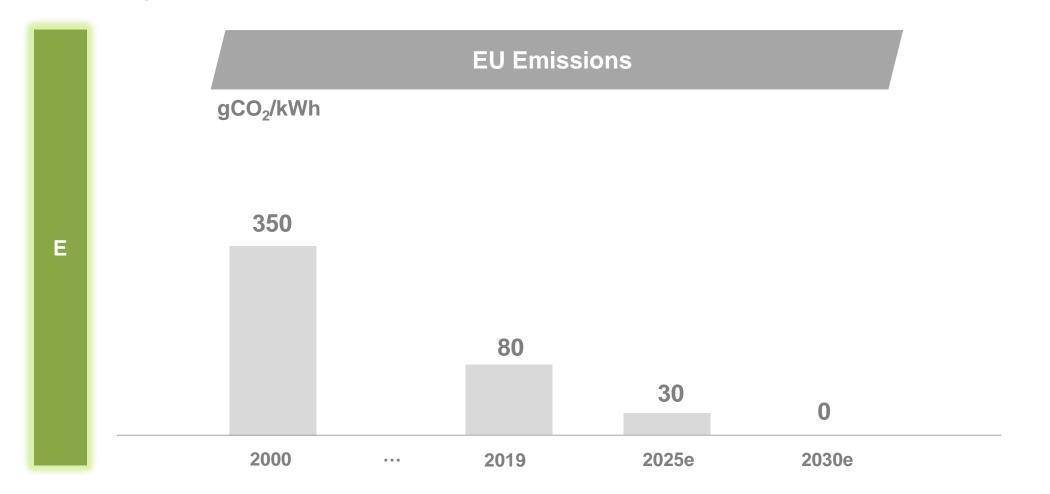
Maintaining optionality for shareholders with the "Iberdrola Retribución Flexible" program, including share buy-back Outlook 2020-2025: ESG

CAPITAL MARKETS DAY - 2020

			2019	2022e	2025e
E	Emissions per kWh	gCO ₂ /kWh	110	~100	<70
	B iodiversity: reforestation	Tress, in Million		2.5	8
	Water consumption	m³/GWh	583	<500	<420
	Smart Grid implementation	% of HV and MV grids	68	75	83
	Smart meters	Number, in Million	14.5	16.7	21.2
	R&D investment	Million Euros	280	330	400
S	Training hours	Hours / employee year	55	>55	>55
	Customers: smart services	Number, in Million	8	12	18
	Jobs supported	Contribution to employment	~400,000	>400,000	>500,000
	Women in leadership positions	% of management positions	20	25	~30
	Gender pay gap	% women / men ratio	+5.2%	+/-2%	+/-2%
	Electricity for All	Beneficiaries, in Million	7	11.5	14
	Foundation	Beneficiaries, in Million		1.3	1.4
G	Best practices in Governance	Inclusion in Corporate Governance System	1	×	×
	Cybersecurity	Annual number of security assessments	800	1,800	2,000
	Suppliers	% of supplier with sustainable policies	48%	70%	75%

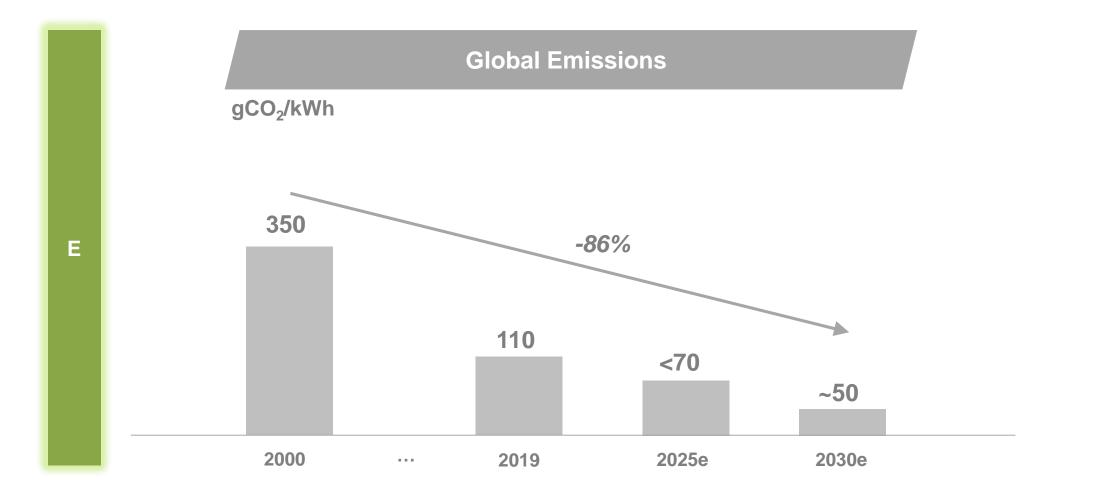


Accelerating EU emission reduction targets: already having just 1/3 of emissions vs those of our peers...



...we will reach zero emissions in Europe by 2030







Iberdrola, at the forefront of Corporate Governance and Compliance

• A leader in Corporate Governance for years in accordance with the highest national and international standards for listed companies:

Recognition for 7 consecutive years as a Spanish company with best Corporate Governance practices by the World Finance Corporate Governance Awards

- WORLD FINANCE CORPORATE GOVERNANCE AWARDS 2 0 2 0
- Listed and non-listed country sub-holding companies and subsidiaries also have the highest international standards
- Ongoing review of corporate governance system

Ongoing implementation of best-in-class Diversity & Inclusion policies

• Compliance System reflects best practices and international standards:

Included in the list of World Most Ethical Companies since 2014, published by the Ethisphere Institute (USA) ISO 37001 and UNE 19601 in force Compliance Leader Verification issued by Ethisphere Institute (USA) Award for the best compliance system 2018 -2019 awarded by Expansión

Full commitment to continue as a benchmark