Results Presentation

First Quarter April 29, 2020



Legal Notice

DISCLAIMER

This document has been prepared by Iberdrola, S.A. exclusively for use during the presentation of financial results of the first quarter of the 2020 fiscal year. As a consequence thereof, this document may not be disclosed or published, nor used by any other person or entity, for any other reason without the express and prior written consent of Iberdrola, S.A.

lberdrola, S.A. does not assume liability for this document if it is used with a purpose other than the above.

The information and any opinions or statements made in this document have not been verified by independent third parties; therefore, no express or implied warranty is made as to the impartiality, accuracy, completeness or correctness of the information or the opinions or statements expressed herein.

Neither Iberdrola, S.A. nor its subsidiaries or other companies of the Iberdrola Group or its affiliates assume liability of any kind, whether for negligence or any other reason, for any damage or loss arising from any use of this document or its contents.

Neither this document nor any part of it constitutes a contract, nor may it be used for incorporation into or construction of any contract or agreement.

Information in this document about the price at which securities issued by Iberdrola, S.A. have been bought or sold in the past or about the yield on securities issued by Iberdrola, S.A. cannot be relied upon as a guide to future performance.

IMPORTANT INFORMATION

This document does not constitute an offer or invitation to purchase or subscribe shares, in accordance with the provisions of (i) the restated text of the Securities Market Law approved by Royal Legislative Decree 4/2015, of 23 October; (ii) Regulation (EU) 2017/1129 of the European Parliament and of the Council, of 14 June 2017, on the prospectus to be published when securities are offered to the public or admitted to trading on a regulated market, and repealing Directive 2003/71/EC; (iii) Royal Decree-Law 5/2005, of 11 March; (iv) Royal Decree 1310/2005, of 4 November; and (v) their implementing regulations.

In addition, this document does not constitute an offer of purchase, sale or exchange, nor a request for an offer of purchase, sale or exchange of securities, nor a request for any vote or approval in any other jurisdiction.

The shares of Iberdrola, S.A. may not be offered or sold in the United States of America except pursuant to an effective registration statement under the Securities Act of 1933 or pursuant to a valid exemption from registration. The shares of Iberdrola, S.A. may not be offered or sold in Brazil except under the registration of Iberdrola, S.A. as a foreign issuer of listed securities, and a registration of a public offering of depositary receipts of its shares, pursuant to the Capital Markets Act of 1976 (Federal Law No. 6,385 of December 7, 1976, as further amended), or pursuant to a valid exemption from registration of the offering.

This document and the information presented herein was prepared by lberdrola, S.A. solely with respect to the consolidated financial results of lberdrola, S.A. and was prepared and is presented in accordance with the International Financial Reporting Standards ("IFRS"). This document does not contain, and the information presented herein does not constitute, an earnings release or statement of earnings of Avangrid, Inc. ("Avangrid") or Avangrid's financial results. Neither Avangrid nor its subsidiaries assume responsibility for the information presented herein, which was not prepared and is not presented in accordance with United States Generally Accepted Accounting Principles ("U.S. GAAP"), which differs from IFRS in a number of significant respects. IFRS financial results are not indicative of U.S. GAAP"), easily a subsidiaries assume responsibility for the information regarding Avangrid's financial results are not indicative of U.S. GAAP"), which differs from IFRS in a number of significant respects. IFRS financial results for the first quarter of the 2020 fiscal year, please see the press release Avangrid issued on 28 April, 2020, which is available on its investor relations website at <u>www.avangrid.com</u> and the Securities and Exchange Commission ("SEC") website at <u>www.sec.gov</u>.

In addition to the financial information prepared under IFRS, this presentation includes certain alternative performance measures ("APMs"), as defined in the Guidelines on Alternative Performance Measures issued by the European Securities and Markets Authority on 5 October 2015 (ESMA/2015/1415es). The APMs are performance measures that have been calculated using the financial information from Iberdrola, S.A. and the companies within its group, but that are not defined or detailed in the applicable financial information framework. These APMs are being used to allow for a better understanding of the financial performance of Iberdrola, S.A. but should be considered only as additional information and in no case as a substitute of the financial information prepared under IFRS. Moreover, the way Iberdrola, S.A. defines and calculates these APMs may differ from the way these are calculated by other companies that use similar measures, and therefore they may not be comparable. Finally, please consider that certain of the APMs used in this presentation have not been audited. Please refer to this presentation and to the corporate website (<u>www.iberdrola.com</u>) for further details of these matters, including their definition or a reconciliation between any applicable management indicators and the financial ata presented in the consolidated financial statements prepared under IFRS.

This document does not contain, and the information presented herein does not constitute, an earnings release or statement of earnings of Neoenergia S.A. ("Neoenergia") or Neoenergia's financial results. Neither Neoenergia nor its subsidiaries assume responsibility for the information presented herein. For information regarding Neoenergia's financial results for the first quarter of the 2020 fiscal year, please see the press release Neoenergia issued on 27 April 2020, which is available on its investor relations website at www.ri.neoenergia.com and the Brazilian Comissão de Valores Mobiliários ("CVM") website at www.cvm.gov.br.



FORWARD-LOOKING STATEMENTS

This communication contains forward-looking information and statements about Iberdrola, S.A., including financial projections and estimates and their underlying assumptions, statements regarding plans, objectives and expectations with respect to future operations, capital expenditures, synergies, products and services, and statements regarding future performance. Forward-looking statements are statements that are not historical facts and are generally identified by the words "expects," "anticipates," "believes," "intends," "estimates" and similar expressions.

Although Iberdrola, S.A. believes that the expectations reflected in such forward-looking statements are reasonable, investors and holders of Iberdrola, S.A. shares are cautioned that forward-looking information and statements are subject to various risks and uncertainties, many of which are difficult to predict and generally beyond the control of Iberdrola, S.A., that could cause actual results and developments to differ materially from those expressed in, or implied or projected by, the forward-looking information and statements. These risks and uncertainties include those discussed or identified in the documents sent by Iberdrola, S.A. to the Spanish *Comisión Nacional del Mercado de Valores*, which are accessible to the public.

Forward-looking statements are not guarantees of future performance. They have not been reviewed by the auditors of Iberdrola, S.A. You are cautioned not to place undue reliance on the forward-looking statements, which speak only as of the date they were made. All subsequent oral or written forward-looking statements attributable to Iberdrola, S.A. or any of its members, directors, officers, employees or any persons acting on its behalf are expressly qualified in their entirety by the cautionary statement above. All forward-looking statements included herein are based on information available to Iberdrola, S.A. on the date hereof. Except as required by applicable law, Iberdrola, S.A. does not undertake any obligation to publicly update or revise any forward-looking statements, whether as a result of new information, future events or otherwise.

Agenda

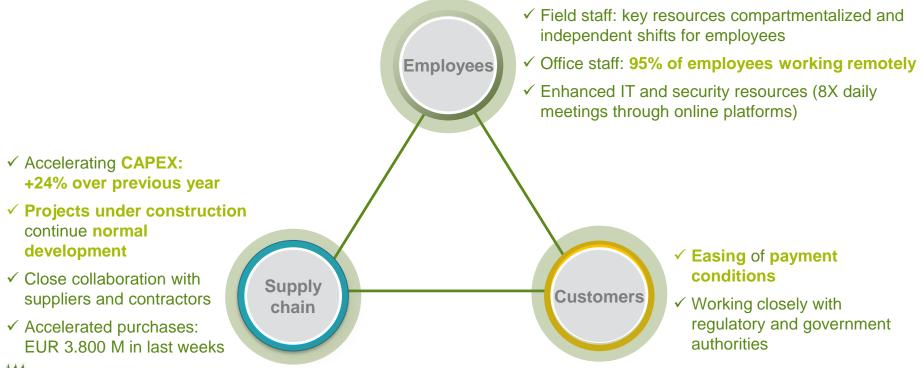
COVID-19 update



Results Presentation / First Quarter / 2020 4

COVID 19 management

A comprehensive set of measures to ensure safety of our people and security of supply



COVID 19 management: Impacts and mitigation factors

Networks



• Revenue decoupled from demand

- Revenues and demand decoupled in all distribution companies (US GAAP)
 - New York new rate case from September
- New tariffs in Maine since March
- Connecticut regulator establishes deferral mechanism for incremental costs and lost revenues

 RIIO T1 and ED1 include demand adjustment mechanisms



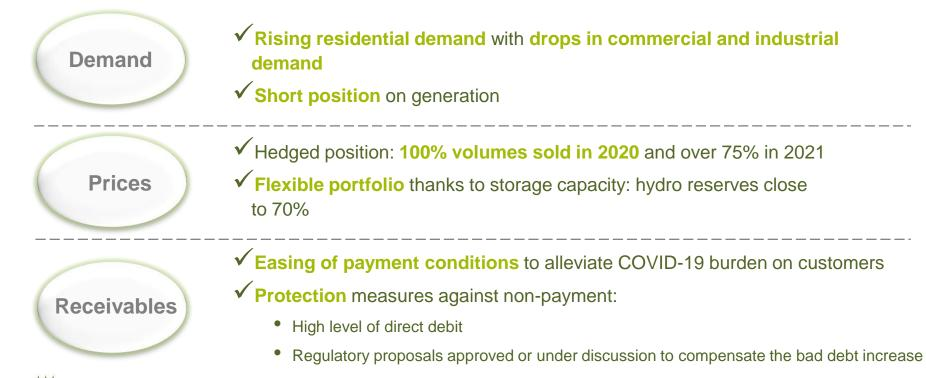
In close collaboration with Ofgem to implement temporary measures to relieve COVID-19 impacts Annual tariff adjustments effective from July, compensating April to July impact before year end



- Continuous dialogue with government and regulators:
 - Measures approved to provide funds into distribution companies

COVID-19 management: Impacts and mitigation factors

Liberalized & Renewables



Financial COVID-19 management

Sound business model and prudent financial management

Liquidity

EUR 14.4 Bn liquidity position: 30 months under normal scenario

Financial markets

 Proven access to capital markets:
 Green bonds issued by Iberdrola (EUR 750 M) and Avangrid (USD 750 M) in April

FX exposure

✓ 90% hedged at net profit level

...committed to our

CAPEX and **DIVIDEND**

strategy while <u>maintaining credit</u> ratings

BERDROLA / www.iberdrola.com

COVID-19 Update

Growing consensus about the role climate action can play in this crisis

EU Green Deal:

- ✓ "Unlocking massive investment (...) will kick–start our economies and drive our recovery towards a more resilient, green Europe. "It also means doubling down on our growth strategy by investing in the European Green Deal". "As the global recovery picks up, global warming will not slow down" (*Ursula von der Leyen*)
- ✓ "The EU Green Deal is a way to prepare our society for the future". "For this generation and the next, employment will depend on creating sustainable jobs".
 (*Frans Timmermans*)
- ✓ National statements (France, Germany, Spain among others) asking for the European Green Deal to be placed at the heart of the recovery plan
- ✓ Green alliance launched in European Parliament bringing together politicians, business associations and NGOs in a call towards a green recovery

Spain

- ✓ National Energy and Climate Plan¹ submitted to Brussels reaffirming commitment with energy transition
- ✓ Vice President and Minister for Ecological Transition, in charge of the Spanish recovery plan

Green investment, a <u>key contributor</u> to accelerate the recovery

BERDROLA / www.iberdrola.com

¹ Plan Nacional Integrado de Energia y Clima (PNIEC)

Agenda

Highlights of the Period



Results Presentation / First Quarter / 2020 10

Highlights of the period

Adjusted Net Profit grows 5.3% reaching EUR 968 M, thanks to:

EBITDA totals EUR 2,751 M, up 5.8%

Gross Investment increases by 24.2%, up to EUR 1,729 M

Ongoing improvement in operational efficiency

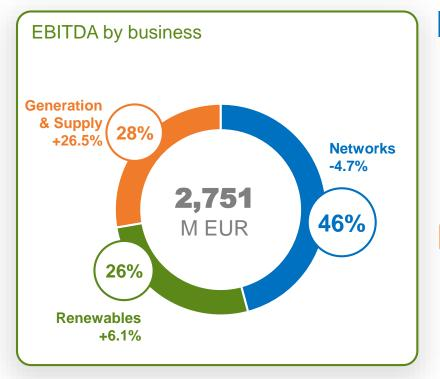
Maintaining financial strength

Non-recurrent results with an impact of EUR 289 M on Reported Net Profit: Divestment of Siemens-Gamesa and UK government decision to maintain corporate tax rate at 19%

77% Quorum in Annual General Meeting with over 98% average favorable vote Annual shareholder remuneration of EUR 0.40 per share



EBITDA reaches EUR 2,751 M (+5.8%)



Networks

- New regulatory period in Spain, as expected
- Results in US negatively affected by non reconcilable items in IFRS
- Higher revenues in UK (larger rate base) and Brazil (impact of tariff reviews)

Renewables

- New capacity in all countries: +2,8 GW y-o-y
- Wind: higher volumes in UK (EA1) and availability in United States
- <u>Hydro:</u> normalization of production in Spain and storage level recovered (reserve levels ~8TWh, 50% above previous year)

Generation and supply

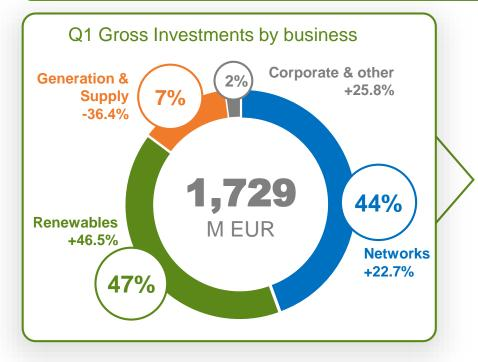
- Higher production, lower commodity prices with prices hedged
- Retail: lower procurements and new methodology in cap tariffs (UK)

FX

- USD and GBP appreciation compensate BRL negative performance
- FX impact: 90% hedged at net profit level

Gross Investments

Continuous gross investments acceleration despite restrictions (+24%)



~1.200 MW of new installed capacity in Q1

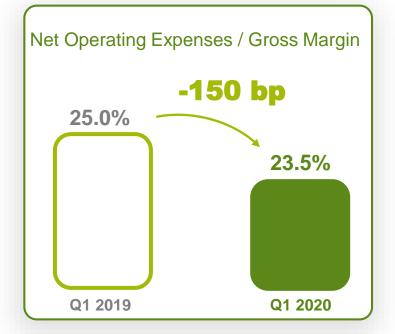
+5.5 GW installed capacity y-o-y

More than 8.5 GW under construction



Operational efficiency

Ongoing focus on operational efficiency...

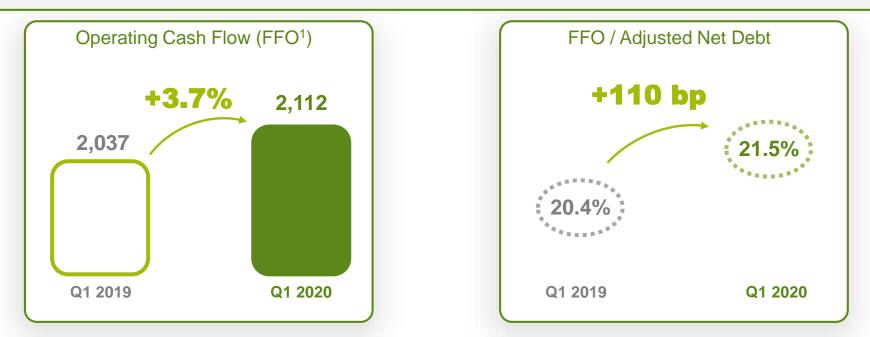


...drives a 150 bp improvement in NOE / Gross Margin ratio



Cash Flow Generation

Maintaining financial strength and improving cash flow generation (+4%)



¹ FFO = Net Profit + Minority Results + Amortiz.&Prov. - Equity Income - Net Non-Recurring Results + Fin. Prov.+ Goodwill deduction + Dividends from companies accounted via equity - /+ reversion of extraordinary tax provision.

EUR 14.4 Bn of liquidity available

IBERDROLA / www.iberdrola.com

Results Presentation / First Quarter / 2020 15

Annual General Meeting

Quorum of 77.04%

Over 98% average favorable vote for all the items on the Agenda



Shareholder remuneration

Approval by the Board of Directors of the execution of a new "Iberdrola Retribución Flexible" program

Supplementary dividend of EUR 0.232 per share...

...to reach an annual shareholder remuneration of EUR 0.40 per share

Reaching **2022 floor three years in advance**

Share buy-back to maintain the number of shares at 6,240 M and avoid dilution Program under execution will finalize by July 2020

¹Versus shareholder remuneration of EUR 0.351/share for 2018. Subject to approval at Annual General Meeting (AGM)

IBERDROLA / www.iberdrola.com

Agenda

Analysis of Results



Results Presentation / First Quarter / 2020 18

Income Statement / Group

Adjusted Net Profit up 5.3%, to EUR 968.1 M

EUR M	Q1 2019	Q1 2020	Var.	%
Revenues	10,138.9	9,425.9	-712.9	-7.0
Gross Margin	4,323.1	4,544.8	+221.6	+5.1
Net Operating Expenses	-1,081.3	-1,067.7	+13.6	-1.3
Levies	-642.5	-726.5	-84.0	+13.1
BITDA	2,599.4	2,750.6	+151.3	+5.8
EBIT	1,632.2	1,642.6	+10.4	+0.6
Net Financial Expenses	-298.3	-180.3	+118.0	-39.6
Non Recurring Results	0.3	505.4	+505.1	n/a
Taxes and Minorities	-371.9	-711.8	-339.9	+91.4
Non Recurring Adjustments	-44.8	-288.9		
djusted Net Profit	919.2*	968.1	+48.9	+5.3
Operating Cash Flow	2,036.7	2,111.9	+75.2	+3.7

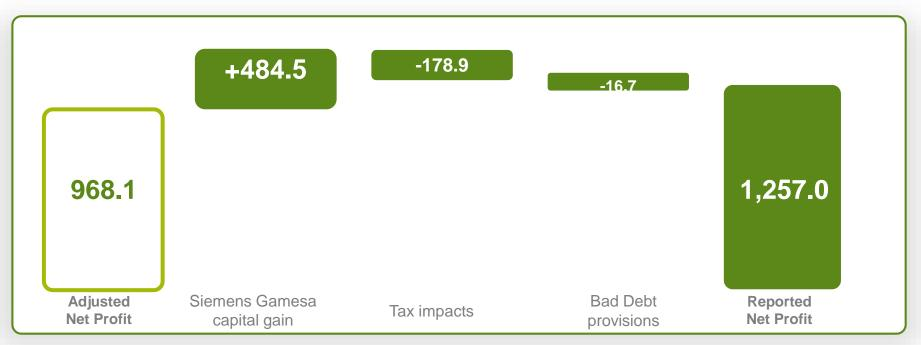
Fx as follows USD +3.3%, GBP +3.0% and BRL -10.5%

IBERDROLA / www.iberdrola.com

*Excludes EUR 17.4 M of positive settlements in Networks Spain and EUR 27.4 M of taxes in US Results Presentation / First Quarter / 2020 19

From Adjusted to Reported Net Profit

Adjusted Net Profit excludes Siemens Gamesa capital gain, ...



... non recurring impacts in taxes, mainly in UK as Corporate Tax was maintained at 19% vs the initially planned 17%, and extra bad debt provisions attributable to COVID

Gross Margin / Group

Gross Margin up 5.1%, to EUR 4,544.8 M



Revenues fall 7.0% (EUR 9,425.9 M) and **Procurements** fall 16.1% (EUR 4,881.2 M)



Net Operating Expenses / Group

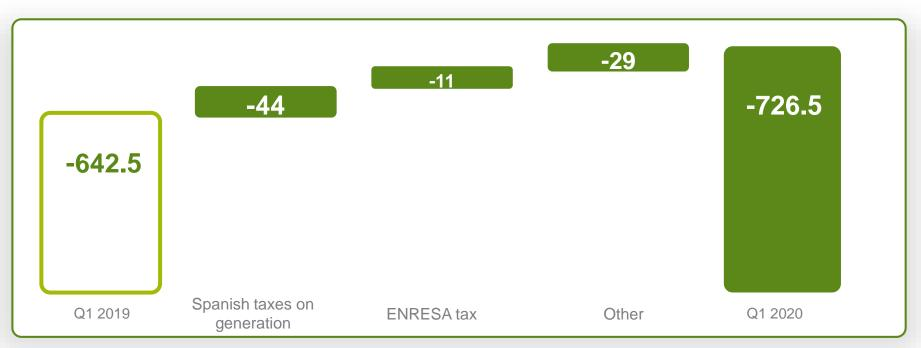
Net Operating Expenses fall 1.3%, to EUR 1,067.7 M, ...

EUR M	Net Operating Expenses		
	Q1 2019	Q1 2020	vs Q1'19 (%)
Net Personnel Expenses	-553.4	-557.7	+0.8%
Net External Services	-527.9	-510.0	-3.4%
Total Net Op. Expenses	-1,081.3	-1,067.7	-1.3%

... with efficiency improving by 150 bps, driven by cost containment and Gross Margin improvement. AGM premium paid in Q1 in 2019 and in Q2 in 2020

Levies / Group

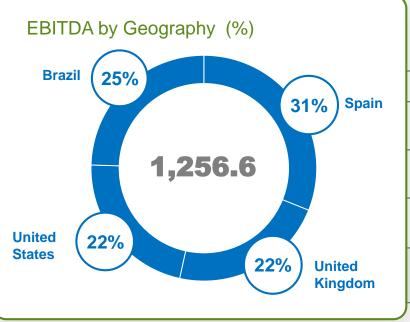
Levies increase 13.1%, to EUR 726.5 M, due to ...



... higher taxes on Spanish generation, as 7% general tax was temporary suspended during Q1'19, and the increase of the ENRESA tax as a consequence of the nuclear agreement in Spain

Results by Business / Networks

Networks EBITDA falls 4.7%, to EUR 1,256.6 M, ...



Key Figures (EUR M)

	Q1 2019	Q1 2020	vs Q1 2019
Gross Margin	2,165.1	2,099.4	-65.7 (-3.0%)
Net Op. Exp.	-536.6	-523.9	+12.7 (-2.4%)
Levies	-310.1	-318.9	-8.7 (+2.8%)
EBITDA	1,318.4	1,256.6	-61.8 (-4.7%)

... as growth in the UK and Brazil, despite fx impact, are more than compensated by IFRS temporary adjustments in the US (EUR -79 M) and lower revenues in Spain (EUR -37 M)

Results by Business / Networks

Spain

EBITDA EUR 390.4 M (EUR -46.4 M; -10.6%), due to the 50 bps lower remuneration established for 2020 in the regulatory framework (EUR -14 M) and positive settlements accounted for in Q1 2019 (EUR -23 M)

US

EBITDA IFRS USD 304.6 M (USD -94.0 M; -23.6%), driven by USD -91 M of adjustments under IFRS as a consequence of differences in volumes and energy costs that will be recovered during 2020 and following years

Brazil

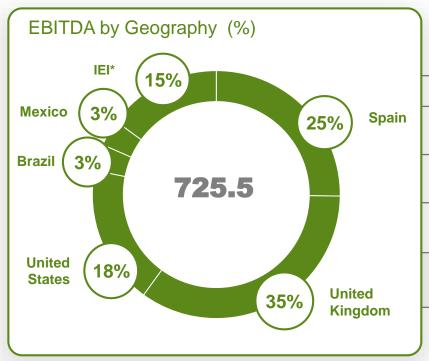
EBITDA BRL 1,471.9 M (BRL +262.1 M; +21.7%), as positive tariff review occurred in April and August 2019, the increasing contribution from transmission assets and positive impact from efficiencies

UK

EBITDA GBP 238.6 M (GBP +21.9 M; +10.1%), with higher revenues both in transmission and distribution as a consequence of the growing asset base due to investments

Results by Business / Renewables

Renewables EBITDA up 6.1%, to EUR 725.5 M, ...



Key Figures (EUR M)

	Q1 2019	Q1 2020	vs Q1 2019
Gross Margin	1,006.8	1,100.2	+93.4 (+9.3%)
Net Op. Exp.	-197.1	-211.5	-14.4 (+7.3%)
Levies	-126.1	-163.2	-37.1 (+29.4%)
EBITDA	683.6	725.5	+41.9 (+6.1%)

... driven by the US and the UK

*Iberdrola Energía Internacional, formerly RoW

IBERDROLA / www.iberdrola.com

Results by Business / Renewables

Spain	EBITDA EUR 182.8 M (EUR -36.1 M; -16.5%) , despite higher output (17.5%), driven by lower prices in sales to the Supply business and higher levies due to the reinstatement of the 7% general tax on generation after Q1 2019
US	EBITDA USD 144.9 M (USD +25.5 M; +21.4%), driven by higher output (+29.6%), explained by higher wind resource vs Q1'19 and increase in average operating capacity (739 MW)
UK	EBITDA GBP 214.2 M (GBP +48.2 M; +29.0%), with higher production both in onshore (+12.9%) and offshore (+203.4%), as a consequence of the contribution of East Anglia 1

Brazil EBITDA BRL 120.0 M (BRL -39.6 M; -24.8%), with higher output (+13.7%) but prices normalizing vs last year's extraordinary high levels

Mexico

EBITDA USD 27.6 M (USD -1.5 M; -5.2%), as a consequence of lower output (-6.8%)

IEI**

EBITDA EUR 108.5 M (EUR +1.6 M; +1.5%), with slightly higher contribution from Wikinger

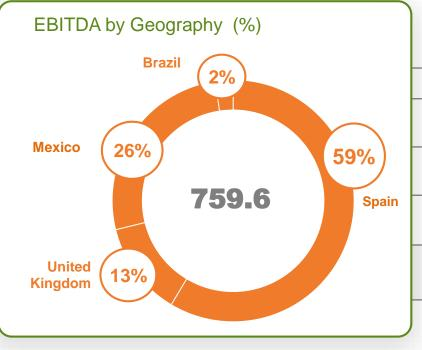
* Total installed capacity

** Iberdrola Energía Internacional, formerly RoW

IBERDROLA / www.iberdrola.com

Results by Business / Generation and Supply

Generation & Supply EBITDA up 26.5% to EUR 759.6 M, ...



Key Figures (EUR M)

	Q1 2019	Q1 2020	vs Q1 2019
Gross Margin	1,157.7	1,353.4	+195.7 (+16.9%)
Net Op. Exp.	-344.7	-352.3	-7.6 (+2.2%)
Levies	-212.5	-241.4	-28.9 (+13.6%)
EBITDA	600.5	759.6	+159.1 (+26.5%)

... with all core geographies growing



Results by Business / Generation and Supply

			=	
-	5	-		10
0	U	a	L	Ε.
-	•	-	-	-

EBITDA EUR 445.6 M (EUR +56.2 M; +14.4%)

- Lower output 8,356 GWh (-5.7%), higher purchases at lower prices vs Q1 2019
- Active management of customer portfolio: Energy + Smart Solutions

Mexico

EBITDA USD 221.9 M (USD +37.0 M; +20.0%): Higher Sales driven by production increase (+11.0%), due to 1,777 MW of new installed capacity in 2019 (Topo II and EI Carmen CCGTs)

UK

EBITDA GBP 81.4 M (GBP +37.4 M; +84.8%): driven by SVT tariff cap methodology review and lower procurement costs

Brazil

EBITDA BRL 86.6 M (BRL +46.9 M; +118.4%): business normalization after the one-off effect that impacted results during 2019

IEI*

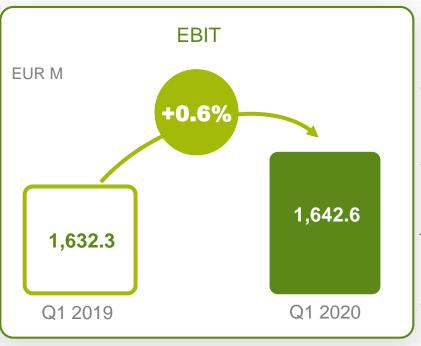
EBITDA EUR -1.4 M (EUR +9.7 M; +87.2%): improving but still affected by initial development costs. Reaching 1,650,000 contracts, +88.5% vs Q1 2019

* Iberdrola Energía Internacional, formerly RoW

IBERDROLA / www.iberdrola.com

EBIT / Group

Group **EBIT** up 0.6%, to EUR 1,642.6 M



D&A and Provisions

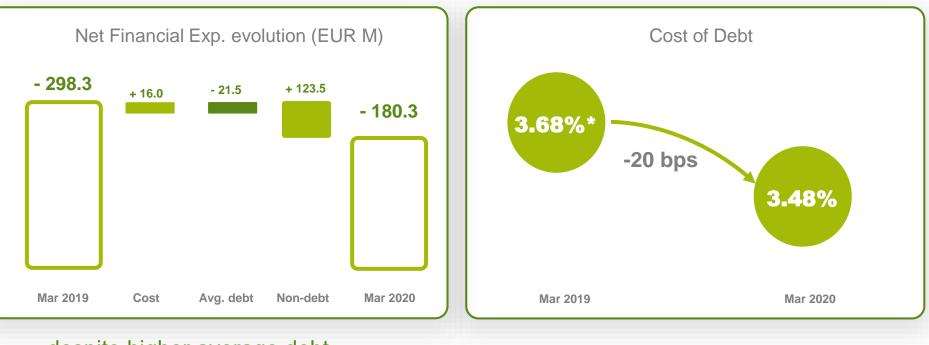
,012.6	+8.1%
-95.5	+37.6%
,108.0	+14.6%

D&A and Provisions up 14.6% due to the increase of the asset base and activity (EUR -86 M), EUR -14 M of IFRS 16 impact and higher provisions as bad debt increased due to COVID

IBERDROLA / www.iberdrola.com

Net Financial Expenses / Group

Net Financial Expenses improve by EUR 118.0 M to EUR 180.3 M, due to one-off fx hedges and lower cost, ...



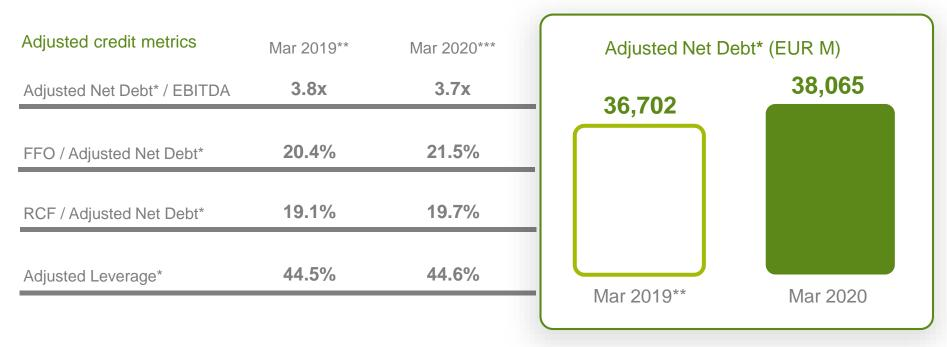
.... despite higher average debt

* Mar19 restated including the cost of currency swaps linked to debt already included in Mar20



Adjusted Net Debt / Group

Stronger Credit metrics



On a like-for-like basis, FFO / Adjusted Net Debt improves 1.1 p.p. vs 2019

* Adjusted by market value of potential treasury stock cumulative hedges (EUR 105.0 M at Mar 2019 and EUR 140.1 M at Mar 2020).

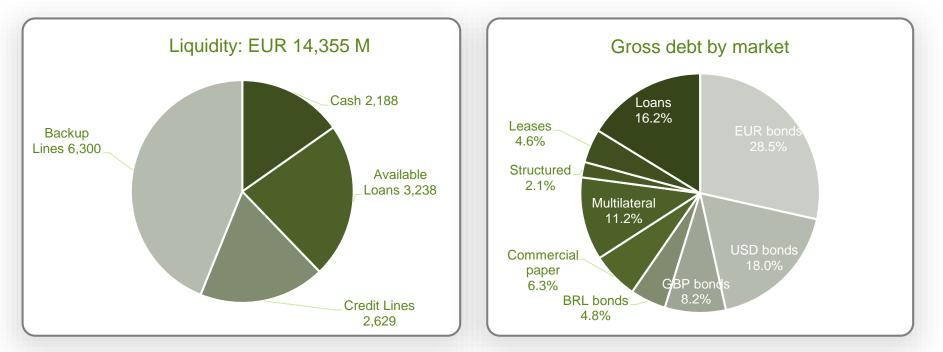
** Restated including full IFRS16 criteria as considered in Dec19

*** Excluding provisions for efficiency plans.

IBERDROLA / www.iberdrola.com

Liquidity and debt diversification / Group

As of 29 of April, Liquidity totals EUR 14.4 bn, covering 30 months of financing needs



Diversification in financing sources facilitates access to the market

NOTE: Liquidity as of 31 March was EUR 12,273 M

IBERDROLA / www.iberdrola.com

Main financial transactions in Q1 2020

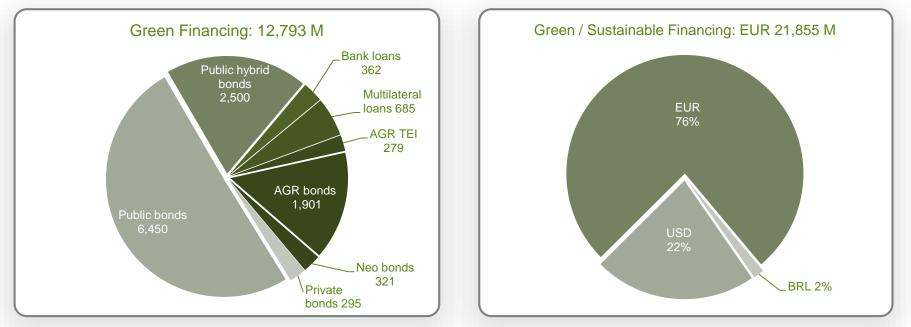
Group's solid and sustainable profile allows Iberdrola to raise financing in all markets even in the current environment. Equivalent to EUR 3,827 M raised in 2020

Market	Amount	Remarks
EUR bonds	EUR 910 M	Cheapest operation for a Spanish company with no issuance premium. Reopened the Spanish market
USD bonds	USD 750 M	Public issuance with demand over USD 2.0 bn
BRL bonds	BRL 300 M	Green infrastructure bond
Multileteral	EUR 885 M*	EIB reference partner over the past 20 years, ICO very active in green financing
Multilateral	BRL 778 M	Long-term commitment with BNDES and other Brazilian development banks
Structured	USD 308 M	Green TEI
Bank loans	EUR 650 M BRL 1.0 bn	Pool of banks offered more than EUR 3.0 bn of liquidity in all different markets



Green/sustainable financing

Iberdrola remains the world leading private group in green bonds issued



In 2020 Iberdrola signed new transactions totaling EUR 1.8 bn of green financing, including EUR 1.5 bn in bonds*, for a total of EUR 21.9 bn green/sustainable financing**

*Includes bonds denominated in EUR, USD and BRL

**Includes sustainable credit lines



Agenda

Conclusions



Conclusions: First quarter results

Gross investments acceleration +24% to EUR 1,729 M

5.500 MW installed in the last 12 months to reach 53.270 MW

EBITDA up 5,8% to EUR 2,751 M

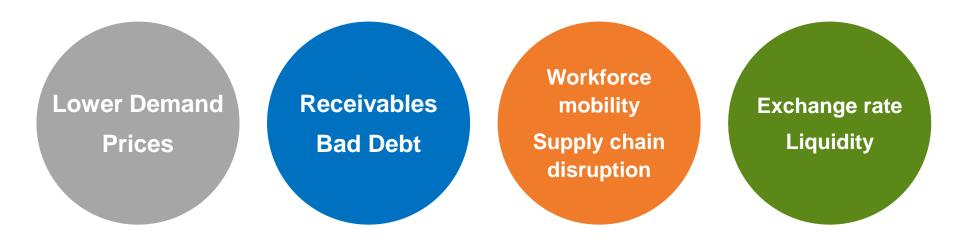
Adjusted Net Profit grows 5.3% reaching EUR 968 M



¹ XXXXX and XXXX effects not included

Conclusions: 2020 Outlook

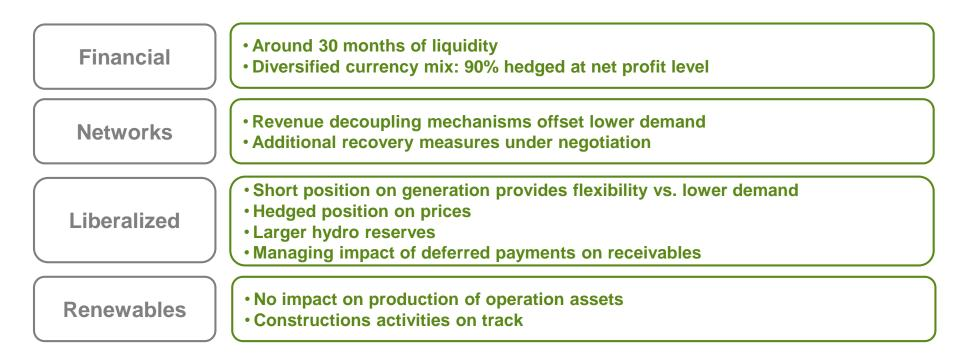
COVID-19 impacts...





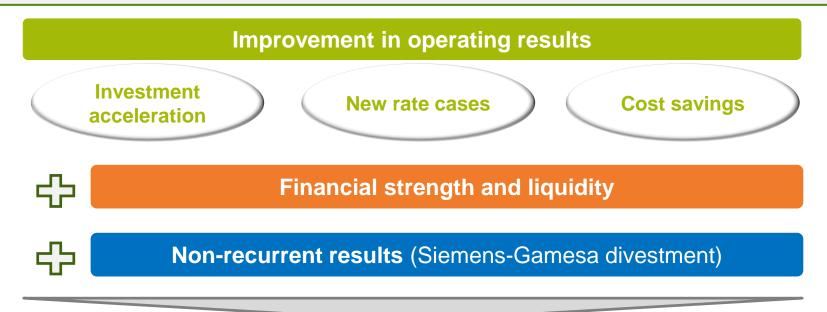
Conclusions: 2020 Outlook





Conclusions: 2020 Outlook

..together with execution and our resilient business model...

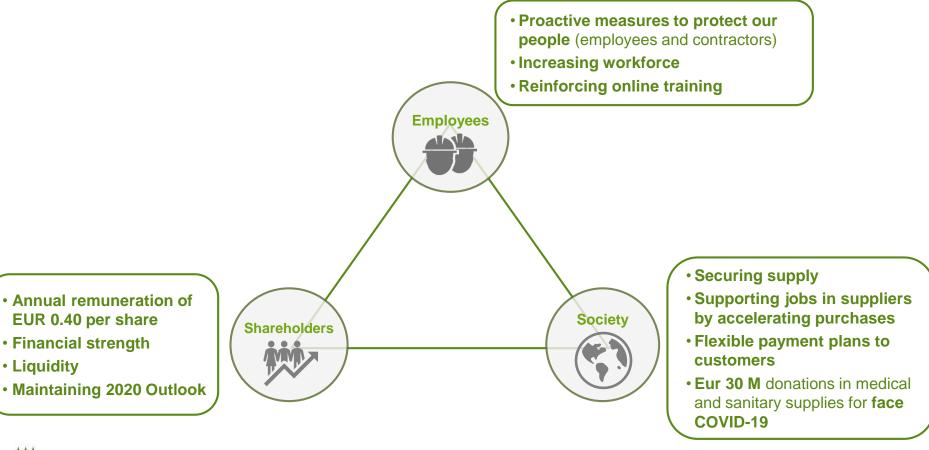


...allow us to maintain our Net Profit outlook with dividend growing in line with Net Profit

IBERDROLA / www.iberdrola.com

Results Presentation / First Quarter / 2020 40

Environmental, Social and Governance (ESG)



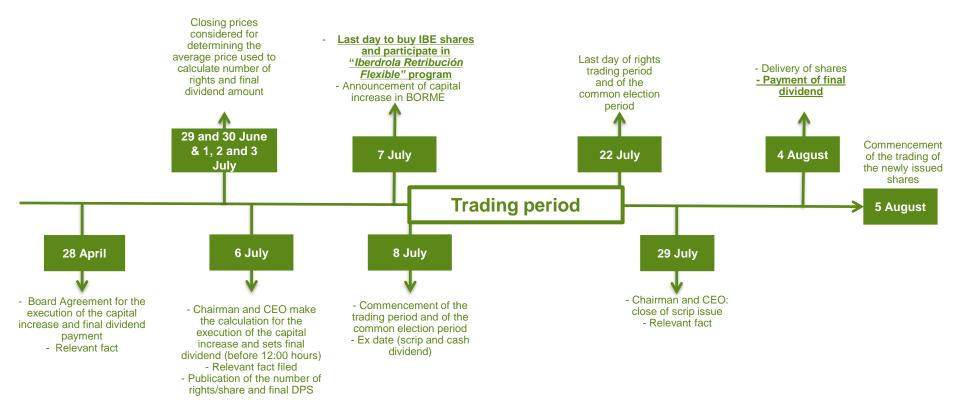
Agenda

Annex: "Iberdrola Retribución Flexible" program July 2020



Results Presentation / First Quarter / 2020 42

"Iberdrola Retribución Flexible" program July 2020



IBERDROLA / www.iberdrola.com