## **Results Presentation**



**First Quarter** 

**April 26** 

**/ 2017** 

Iberdrola, "utility of the future"

#### **Legal Notice**

#### **DISCLAIMER**

This document has been prepared by Iberdrola, S.A. exclusively for use during the presentation of financial results of the first quarter of the 2017 fiscal year. As a consequence thereof, this document may not be disclosed or published, nor used by any other person or entity, for any other reason without the express and prior written consent of Iberdrola, S.A.

Iberdrola, S.A. does not assume liability for this document if it is used with a purpose other than the above.

The information and any opinions or statements made in this document have not been verified by independent third parties; therefore, no express or implied warranty is made as to the impartiality, accuracy, completeness or correctness of the information or the opinions or statements expressed herein.

Neither Iberdrola, S.A. nor its subsidiaries or other companies of the Iberdrola Group or its affiliates assume liability of any kind, whether for negligence or any other reason, for any damage or loss arising from any use of this document or its contents.

Neither this document nor any part of it constitutes a contract, nor may it be used for incorporation into or construction of any contract or agreement.

Information in this document about the price at which securities issued by Iberdrola, S.A. have been bought or sold in the past or about the yield on

securities issued by Iberdrola, S.A. cannot be relied upon as a guide to future performance.

#### **IMPORTANT INFORMATION**

This document does not constitute an offer or invitation to purchase or subscribe shares, in accordance with the provisions of (i) the restated text of the Securities Market Law approved by Royal Legislative Decree 4/2015, of 23 October; (ii) Royal Decree-Law 5/2005, of 11 March; (iii) Royal Decree 1310/2005, of 4 November; (iv) and their implementing regulations.

In addition, this document does not constitute an offer of purchase, sale or exchange, nor a request for an offer of purchase, sale or exchange of securities, nor a request for any vote or approval in any other jurisdiction.

The shares of Iberdrola, S.A. may not be offered or sold in the United States of America except pursuant to an effective registration statement under the Securities Act of 1933 or pursuant to a valid exemption from registration.

This document and the information presented herein was prepared by Iberdrola, S.A. solely with respect to the consolidated financial results of Iberdrola, S.A. and was prepared and is presented in accordance with the International Financial Reporting Standards ("IFRS"). This document does not contain, and the information presented herein does not constitute, an earnings release or statement of earnings of Avangrid, Inc. ("Avangrid") or Avangrid's financial results. Neither Avangrid nor its subsidiaries assume responsibility for the information presented herein, which was not prepared and is not presented in accordance with United States Generally Accepted Accounting Principles ("U.S. GAAP"), which differs from IFRS in a number of significant respects. IFRS financial results are not indicative of U.S. GAAP financial results and should not be used as an alternative to, or a basis for anticipating or estimating, Avangrid's financial results. For information regarding Avangrid's financial results for the first quarter of the 2017 fiscal year, please see the press release Avangrid issued on the 25th of April, 2017, which is available on its investor relations website at <a href="https://www.avangrid.com">www.avangrid.com</a> and the Securities and Exchange Commission ("SEC") website at <a href="https://www.avangrid.com">www.avangrid.com</a> and the Securities and Exchange

## Legal Notice

#### FORWARD-LOOKING STATEMENTS

This communication contains forward-looking information and statements about Iberdrola, S.A., including financial projections and estimates and their underlying assumptions, statements regarding plans, objectives and expectations with respect to future operations, capital expenditures, synergies, products and services, and statements regarding future performance. Forward-looking statements are statements that are not historical facts and are generally identified by the words "expects," "anticipates," "believes," "intends," "estimates" and similar expressions.

Although Iberdrola, S.A. believes that the expectations reflected in such forward-looking statements are reasonable, investors and holders of Iberdrola, S.A. shares are cautioned that forward-looking information and statements are subject to various risks and uncertainties, many of which are difficult to predict and generally beyond the control of Iberdrola, S.A., that could cause actual results and developments to differ materially from those expressed in, or implied or projected by, the forward-looking information and statements. These risks and uncertainties include those discussed or identified in the documents sent by Iberdrola, S.A. to the Spanish Comisión Nacional del Mercado de Valores, which are accessible to the public.

Forward-looking statements are not guarantees of future performance. They have not been reviewed by the auditors of Iberdrola, S.A. You are cautioned not to place undue reliance on the forward-looking statements, which speak only as of the date they were made. All subsequent oral or written forward-looking statements attributable to Iberdrola, S.A. or any of its members, directors, officers, employees or any persons acting on its behalf are expressly qualified in their entirety by the cautionary statement above. All forward-looking statements included herein are based on information available to Iberdrola, S.A. on the date hereof. Except as required by applicable law, Iberdrola, S.A. does not undertake any obligation to publicly update or revise any forward-looking statements, whether as a result of new information, future events or otherwise.

# Highlights of the period



#### Net Profit reaches Eur 828 M

EBITDA totals Eur 1,862 M

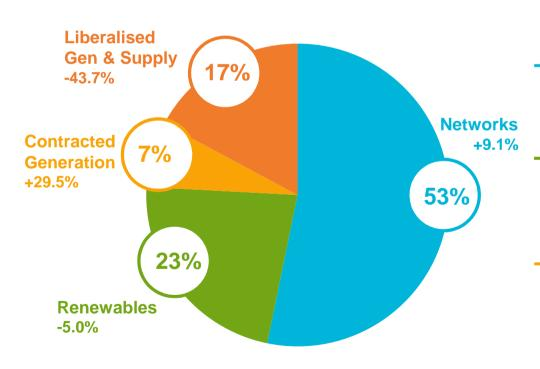
**Net Investments up to Eur 1,016 M** 

Operating Cash Flow (FFO) of Eur 1,655 M

**Gamesa-Siemens Wind merger completed** 

#### EBITDA reaches Eur 1,862 M

#### **EBITDA** by business



#### **Operating Highlights**

#### **Networks**

1

US: rate cases of New York and Connecticut

#### **Renewables**



Spain: lower output vs exceptionally high 2016

#### **Contracted Generation**



New power plants contribution (+740 MW vs Q1 2016)

#### **Liberalised Generation and Supply**



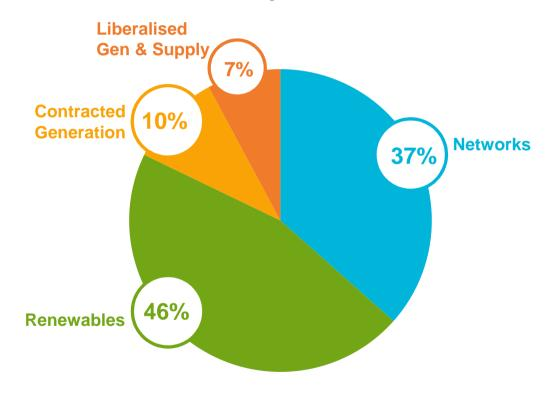
- Spain: lower hydro production vs exceptionally high 2016
- UK: low prices, higher regulated obligation costs and lower output (Longannet closure)

#### **Net Investments**

## Net Investments increase 13.4% to Eur 1,016 M

93% in networks, renewables and contracted generation

#### **Investment by business**



# Commissioning a total of 2,011MW<sup>1</sup> in renewables and contracted generation during 2017...

## 2016 – 2020 Plan: capacity in construction

## ...with a total of almost 6.5GW<sup>1</sup> to be commissioned by 2020...

			Capacity in				
	MW	Commissioned Q1 2017	Q2-Q4 2017	2018	2019	2020	Additional capacity
	Offshore		350				1,064
_					448	266	
	Onshore		534	201			
selc		83	208				
Renewables		<b>9</b>			326		1,546
Rene		84	<b>245</b> <sup>2</sup>				
				32			
	Solar PV		56	10			336
		<b>3</b>		270			
<b>Contracted</b> generation	Combined cycle	314	22	879	1,753	766	3,527
	Cogeneration	<b>3</b>	107				
		481	1,522	1,392	2,527	1,032	6,473

...in addition to the 1,298MW put in operation during 2016 and Q1 2017

#### 2016 – 2020 Plan: Q1 milestones

#### **Networks**

- UK: Western Link Cable Wales-Scotland (2 GW) Cable manufacturing and testing in Q1 2017. Expected commissioning in Q4 2017
- US: Energization of GRTA project in NY (Ginna project) 2 new large substations and 3 secondary substations (440-115kV) in operation
- Spain: Smart Grids Project (STAR) 88% smart meters installed (+490,000 in Q1)
- Brazil (Celpe-Neoenergia): 4<sup>th</sup> regulatory cycle (April 2017-2021), increasing CELPE results by >50%

#### Renewables

#### Offshore

• Wikinger (350MW): all jackets and 12 turbines already installed. First export in Q3 and Full export in Q4

#### Onshore

- UK: 83 MW commissioned during Q1
- US: new PPAs signed for new Montague (201MW) and 80MW of Barton (160MW)
- Brazil: 84 MW commissioned during Q1

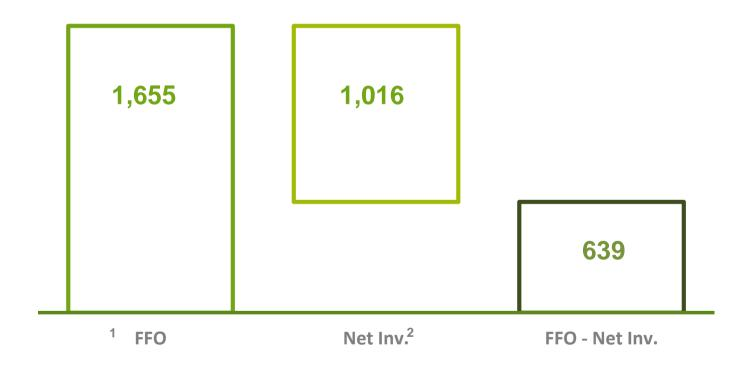
#### Contracted Generation Mexico

- Baja California 3 combined cycle (314 MW) commissioned during Q1
- Awarded combined cycle Topolobampo III (766MW) –to be commissioned January 2020...
- ...to reach over 10 GW installed capacity by 2020

## **Operating Cash Flow**

## Operating Cash Flow (FFO) totals Eur 1,655 M





<sup>1</sup> FFO = Net Profit + Minority Results + Amortiz.&Prov. - Equity Income - Net Non-Recurring Results + Fin. Prov.+ Goodwill deduction + Dividends from companies accounted via equity - /+ reversion of extraordinary tax provision

<sup>&</sup>lt;sup>2</sup> Investment net of grants and ex-capitalised costs.

## AVANGRID results (USD, US GAAP)

#### **AVANGRID's Net Income grows 13% to USD 239 M**

Strong performance confirms commitment to deliver 8-10% CAGR through '20

Good business performance in Core businesses

**Networks:** improving results in NY & Connecticut

Renewables: higher production due to additional installed capacity

Best practices implementation: Forward 2020 Plan

1st quarter dividend of \$0.432/share paid on April 3, 2017 2nd quarter dividend of \$0.432/share declared by Board, payable July

2017 Total Shareholder Return of AVANGRID > 15%, more than doubling that of S&P 500 Utilities

#### Other milestones

#### **Annual General Meeting**

- **✓** Quorum of **77.2**%
- Average support of over 99% for all the items on the Agenda

#### **Dividend**

- ✓ The Board of Directors has approved (25th April 2016) **Execution in July of scrip** dividend program of at least Eur 0.145 per share + Eur 0.03 per share in cash to reach an annual shareholder remuneration of Eur 0.31 per share (+11%)
- ✓ Execution of share buy-back program, to maintain the number of shares at 6,240 M and avoid dilution

# **Analysis** of Results



## Income Statement / Group

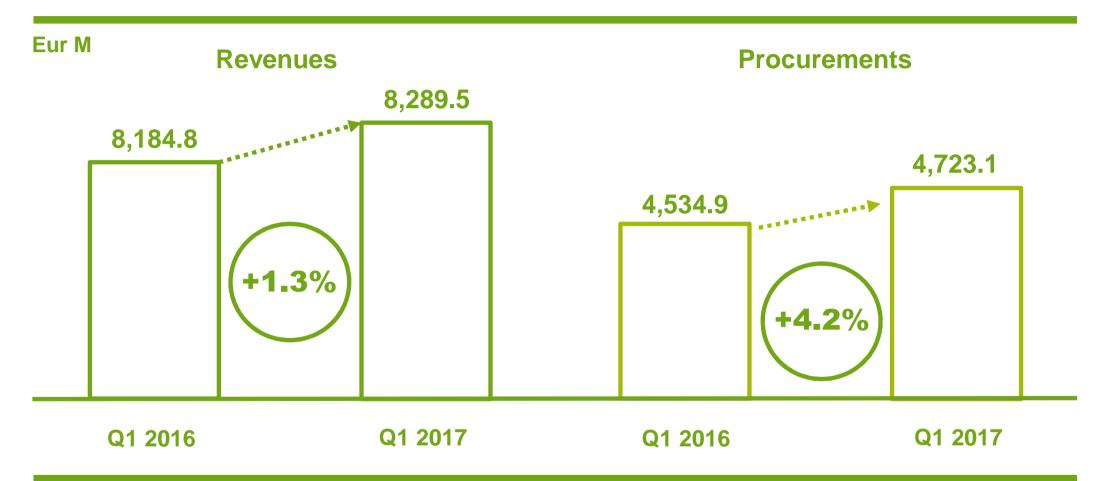
## Q1 EBITDA -8.2% and Net Profit -4.7%, to recover during 2017 **Operating Cash Flow down 2.4%**

Eur M	Q1 2017	Q1 2016*	Var.	%
Revenues	8,289.5	8,184.8	+104.7	+1.3
Gross Margin	3,566.4	3,649.9	-83.5	-2.3
Net Operating Expenses	-940.9	-931.4	-9.5	+1.0
Levies	-763.9	-691.5	-72.4	+10.5
EBITDA	1,861.6	2,027.1	-165.5	-8.2
EBIT	1,027.0	1,249.5	-222.4	-17.8
Net Financial Expenses	-205.9	-140.1	-65.8	+47.0
Reported Net Profit	827.6	868.7	-41.1	-4.7
Operating Cash Flow **	1,654.7	1,695.9	-41.2	-2.4

<sup>\*</sup> Q1 2016 re-stated due to the change in the accounting treatment of subsidies. Eur 19 M of higher EBITDA compensated at Depreciation and Amortization. No impact at Net Profit level. \*\*Net Profit + Minority Results + Amortiz.&Prov. - Equity Income - Net Non-Recurring Results + Fin. Prov.+ Goodwill deduction + Dividends from companies accounted via equity - /+ reversion of extraordinary tax provision

## Limited fx impact as USD and BRL almost compensate lower GBP (EBITDA Eur -2 M; Net Profit Eur -31M)

## Gross Margin falls 2.3%, to Eur 3,566.4 M ...



... as Revenues +1.3% (Eur 8,289.5 M) and Procurements +4.2% (Eur -4,723.1 M) due to higher input costs

## **Net Operating Expenses / Group**

#### Net Operating Expenses up 1.0%, to Eur 940.9 M **Excluding non recurring impacts and fx, Net Operating Expenses improve 0.3%**

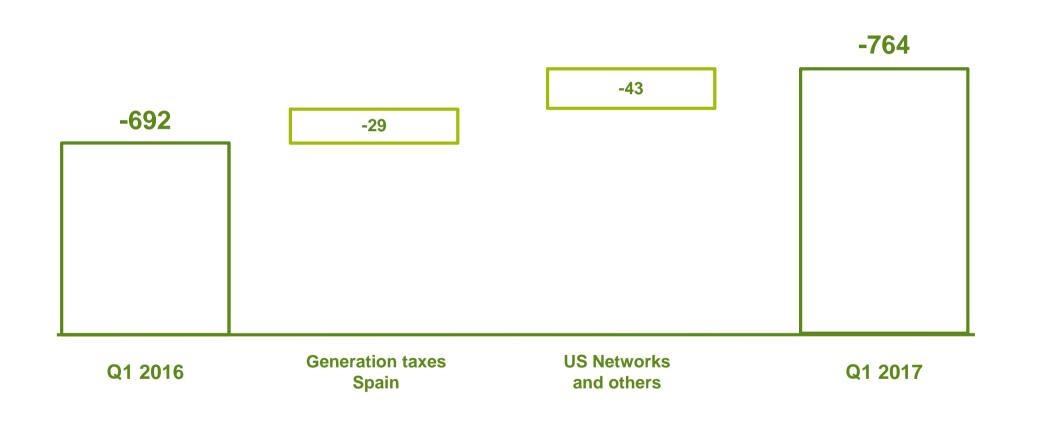
#### **Eur M**

#### **Net Operating Expenses**

	Q1 2017	Q1 2016	% vs Q1 '16	% vs Q1 '16 (ex non recurring and fx)
Net Personnel Expenses	-493.2	-511.2	-3.5	-5.1
Net External Services	-447.7	-420.2	+6.5	+4.8
Total Net Op. Expenses	-940.9	-931.4	+1.0	-0.3

#### ... due to cost control

#### Levies up 10.5%, to Eur 763.9 M, as a consequence of ...



... higher generation taxes in Spain, linked to energy price and nuclear output increase, and higher taxes in Networks US, affected additionally by seasonality

## Results by Business / Networks

#### Networks EBITDA up 9.1% to Eur 1,020.9 M ...



... as the good operational performance in US and Brazil more than compensates the results in the UK



#### Results by Business / Networks

/ Results Presentation 2017



EBITDA Eur 387.4 M (Eur -1.8 M; -0.5%), due to lower investments recognized in Q1 2017 vs Q1 2016



EBITDA GBP 210.5 M (GBP -12.4 M; -5.6%), due to lower energy distributed and settlements of previous years



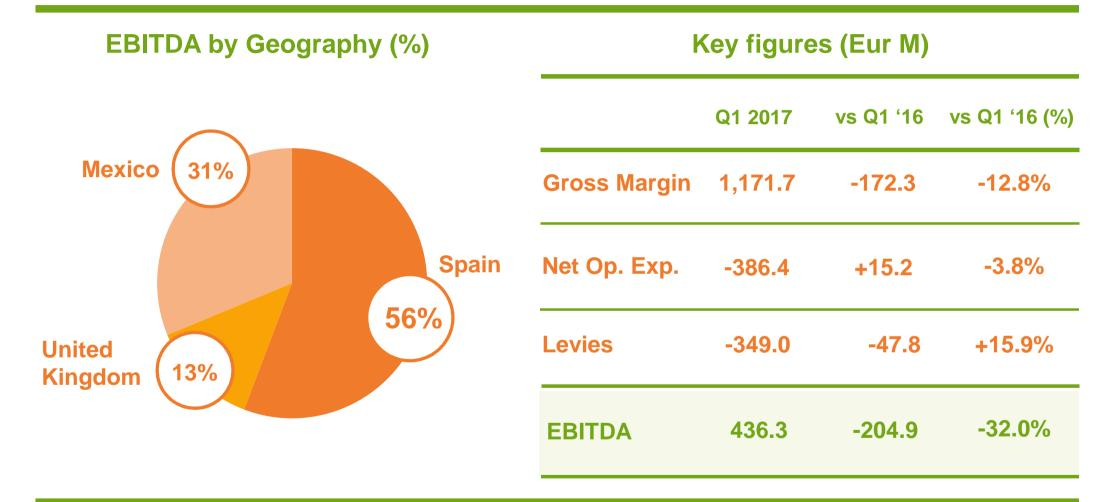
EBITDA USD 335.4 M (USD +107.2 M; +46.9%), driven by the implementation of new rate cases and positive IFRS impacts to be adjusted during the year. NY tariff to be increased in May 2017 by ~4.5%



EBITDA BRL 235.8 M (BRL +14.7 M; +6.7%), with higher energy distributed (+1.8%) and Elektro's annual tariff revision in August 2016

## Results by Business / Generation and Supply

#### Generation & Supply EBITDA falls 32.0% to Eur 436.3 M ...



... as a consequence of the adverse operating situation in the UK during Q1, weather conditions and higher Levies in Spain, that will recover during the year

## Results by Business / Generation and Supply

#### EBITDA Eur 238.4 M (Eur -58.2 M; -19.6%)



- Lower output\* (-6.1%) due to decrease in hydro (-41%) after an exceptional Q1'16. Impact will be diluted during the year
- Lower Gas results vs Q1 2016 (Eur -11 M) due to higher procurement costs
- Higher Levies Eur 52 M (+21.1%) affected by increase in generation taxes: higher power prices and nuclear output. This increase will moderate as prices normalise during the year
- Higher Retail activity (volumes and Products & Services)

#### EBITDA USD 141.9 M (USD +28.8 M; +25.4%)



- Higher results due to additional capacity in operation:
  - CFE: Baja California CCGT (314MW) (COD Q1 2017)
  - Private customers: Monterrey V CCGT (300MW), Ramos cogeneration (56MW) and repowering (73 MW) (COD during 2016)
- Higher CFE tariff as oil prices have recovered from Q1 2016 lows

<sup>\*</sup> Includes cogeneration



## Results by Business / Generation and Supply

#### EBITDA GBP 47.2 M (GBP -126.3 M; -72.8%)



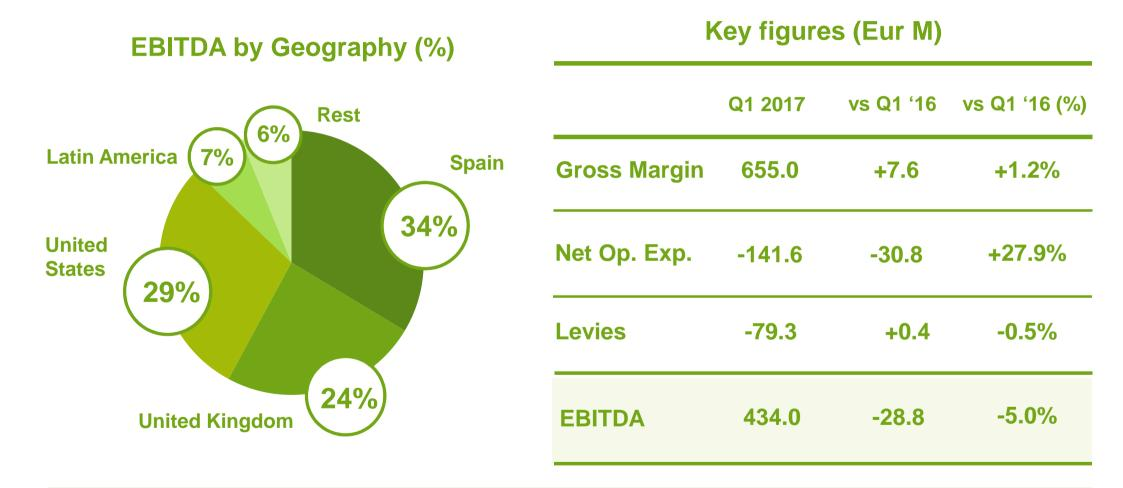
- <u>Wholesale & Generation</u> decreases GBP 45 M as a consequence of lower output (-47.5%) due to Longannet closure (GBP -29 M, as Q1 was historically the strongest quarter in terms of results contribution)
- Retail decreases GBP 81 M:
  - Power: Lower demand, Government Obligations and margin compression
  - Gas: Lower margins and volumes

#### Performance of the business will improve in the year due to:

- ✓ Longannet closure in March 2016 will dilute the full year impact
- ✓ Improvement in margins due to tariff increase (10.8% elect., 4.7% gas), effective from April 2017
- ✓ Efficiency measures underway

## Results by Business / Renewables

#### **EBITDA** down 5.0%, to Eur 434.0 M ...



#### ... mainly driven by lower wind resource in Spain

#### Results by Business / Renewables



EBITDA Eur 145.9 M (Eur -28.4 M; -16.3%), due to lower output (-17.3%), after an exceptional Q1 2016 that normalised thereafter



**EBITDA GBP 89.8 M (GBP +6.0 M; +7.2%)**, higher output (26.8%) due to increase in average capacity (+16.2%, +229 MW) drove Gross Margin +22%. NOE increase GBP -15 M due to GBP -12 M non recurring results, that will improve during the year



**EBITDA USD 134.9 M (USD +3.7 M; +2.8%)**, due to output increase (+3.9%), in line with additional capacity installed (+208MW Amazon wind farm) and MtM of merchant prices hedges, driving Gross Margin up 9%. NOE up USD -16 M (USD -12 M of which are non recurring)

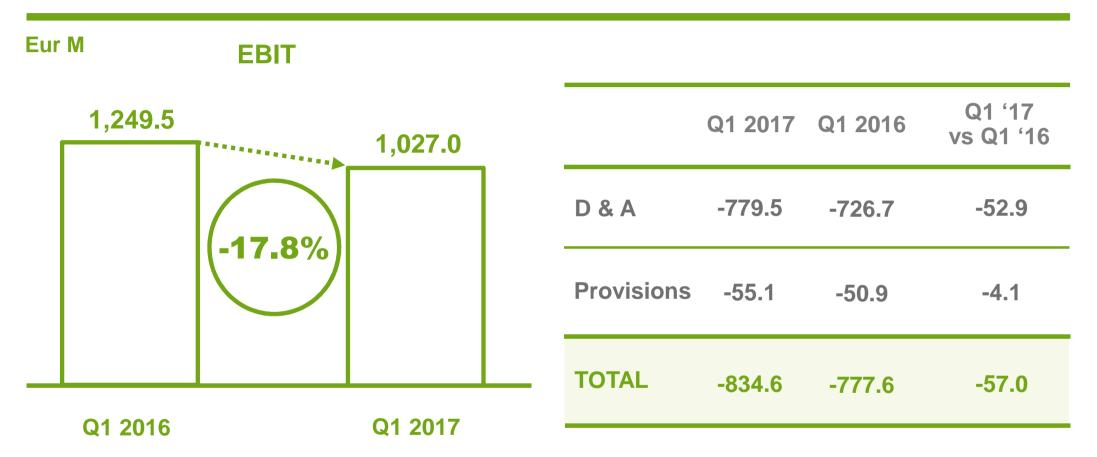


EBITDA EUR 29.1 M (Eur +4.6 M; +18.9%), mainly as a consequence of higher prices and revaluation of the BRL



EBITDA EUR 26.7 M (Eur -3.3 M; -11.0%) due to lower output

#### Group EBIT totals Eur 1,027.0 M (-17.8%), ...

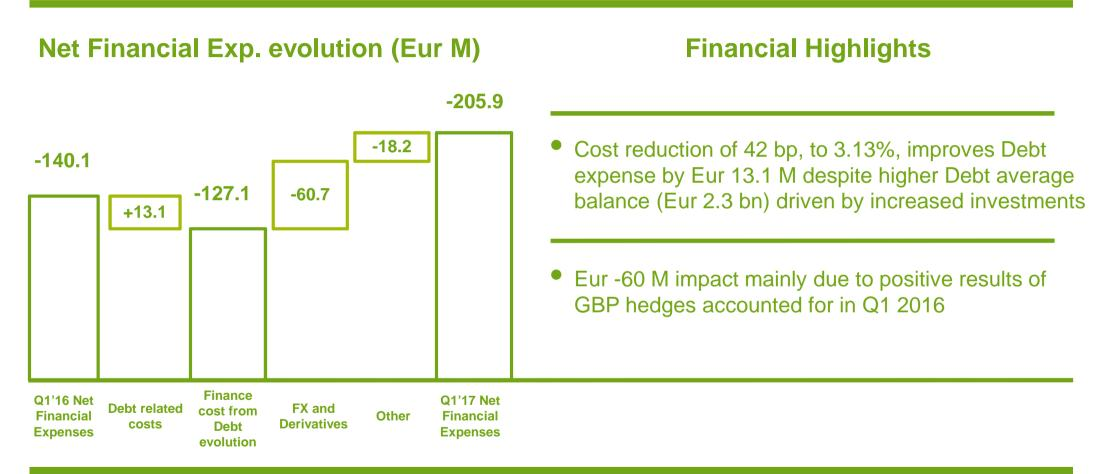


... with D&A +7.3% due to change to 23 years amortization in Networks Spain\* according to new regulation, to be adjusted during the year, and additional investments

<sup>\*</sup> Change in place from June 2016 for assets in operation before 31/12/2014. 40 years for the rest

## Net Financial Expenses / Group

#### Impact of 2016 positive FX hedges drives Net Financial Expenses up Eur -65.8 M, to Eur 205.9 M



Debt-related expenses improve (Eur +13.1 M) due to 42 bp lower cost of debt (down to 3.13% in Q1'17), despite 8% higher Debt average balance



## Net Profit / Group

Reported Net Profit falls 4.7%, to Eur 827.6 M, due to lower operating results partially compensated by ...

Eur M	Q1 2017	Q1 2016	vs Q1 2016	
EBIT	1,027.0	1,249.5	-17.8%	
Net Financial Result	-205.9	-140.1	+47.0	
Equity and Non Rec. results	+284.8	+39.1	n/a	
Taxes	-250.1	-254.3	-1.7%	
Minorities	-27.6	-25.5	+8.2%	
Reported Net Profit	827.6	868.7	-4.7%	

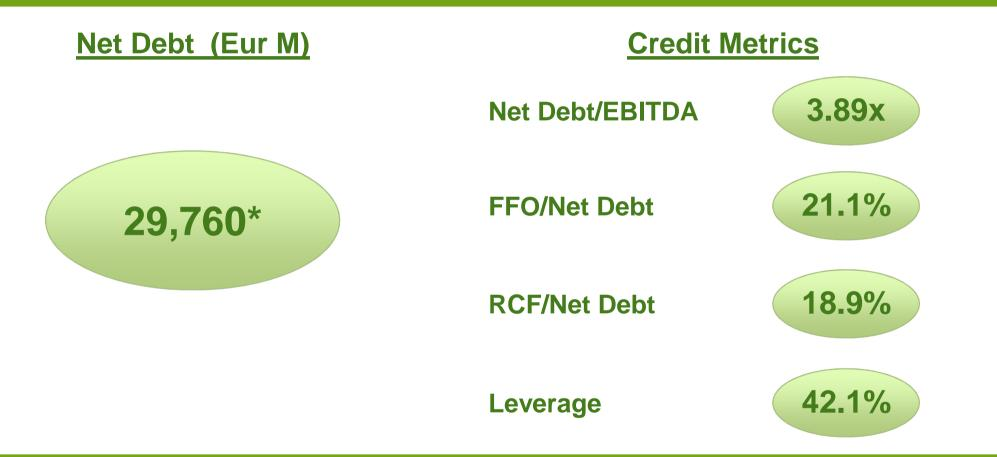
... Eur 255 M net after taxes positive result of the Gamesa merger, out of which, Eur 198 M are cash

# **Financing**



#### Net Debt / Group

#### Net Debt totals Eur 29,760 M, increasing Eur 350 M from Dec 2016

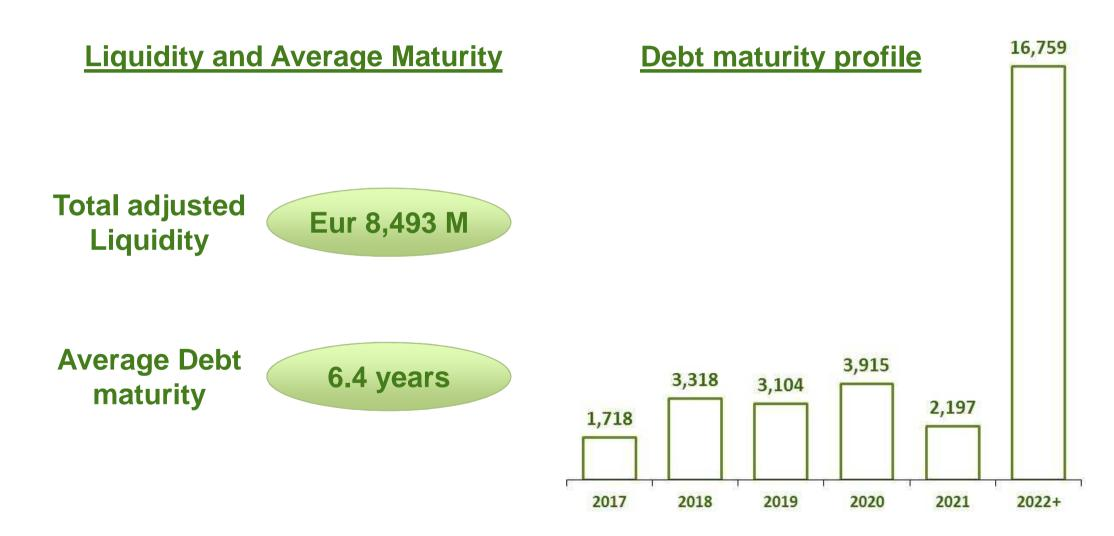


Q1 credit metrics affected by lower results in the period but will reach the targets at year end due to earnings recovery

\* Not including Gamesa special dividend

## Financing / Liquidity and Debt Maturity

## Strong liquidity position covering 20 months of financing needs in stressed scenario



## Conclusions



## The positive impacts of the following three quarters...

#### **Networks**

- ✓ Full Year Rate Cases Connecticut and NY (additional tariff increase from May 2017)
- ✓ Brazil: CELPE 4<sup>th</sup> regulatory cycle and tariff increase for Coelba and Cosern (from 22<sup>nd</sup> April)

#### Renewables

- √ +1.393 MW¹ to be installed during next 3 quarters
- ✓ Normalization of wind conditions (exceptionally high Q1 2016)

## **Contracted Generation**

- √ +129 MW to be installed during next 3 quarters
- ✓ Mexico CFE tariff increase (+18% vs 2016)

#### Liberalised Generation and Supply

- ✓ Output normalization vs 2016 (Longannet closure Q1 2016)
- ✓ UK retail: effect of tariff increase from April

## Additional measures

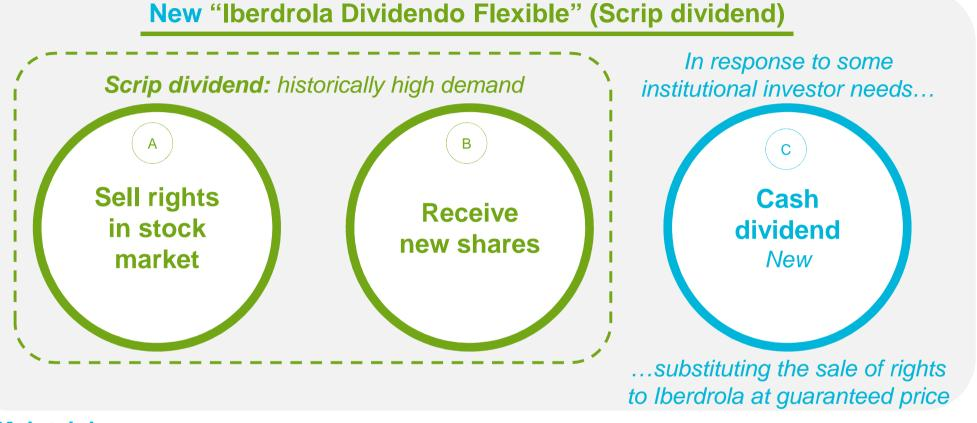
- **✓** Best practices implementation in US: *Forward 2020* Plan
- ✓ Efficiency measures in UK

<sup>&</sup>lt;sup>1</sup> Including 150MW to be consolidated as a result of the acquision of Força Eolica do Brasil

## ...lead to 2017 outlook of mid single-digit growth

# **Forecast operational evolution Networks** Renewables **Contracted Generation Liberalised Generation & Supply**

## New shareholder remuneration program



#### **Maintaining...**

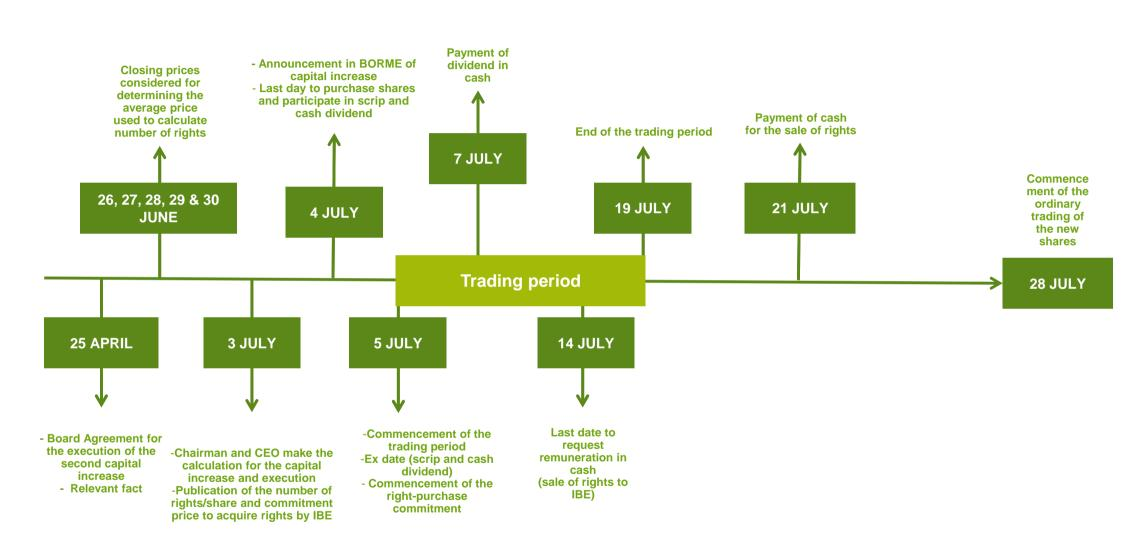
- ...share buy-back program to avoid dilution
- ...two periods of payment: interim and supplementary shareholder remuneration

#### Subject to approval at Shareholders' General Meeting

## Annex



## Scrip dividend: Estimated calendar\*



<sup>(\*)</sup> Estimated calendar approved by Iberclear



## **Investor Relations app**

#### Download now the Iberdrola Investor Relations app













www.iberdrola.com